CSC2/455 Software Analysis and Improvement Type Inference

Sreepathi Pai

URCS

March 18, 2020

◆□▶ ◆□▶ ◆臣▶ ◆臣▶ 臣 のへで

Outline

Types

Type Inference

Unification

Postscript

◆□▶ ◆□▶ ◆三▶ ◆三 ● ● ●

Outline

Types

Type Inference

Unification

Postscript

(▲□) (個) (目) (目) (目) (000)

Typing in Languages Made Simple

Compiler knows the type of every expression

Static typing

Values "carry" their type at runtime

Dynamic typing

 Programs with type errors do not compile (or throw exceptions at runtime)

◆□▶ ◆□▶ ◆注▶ ◆注▶ 注 のへで

Strongly typed

- Programs with type errors carry on merrily
 - PHP (older versions only?)

Type Systems

Poor (Limited expressivity)

 assembly, C

 Rich

 C++
 Ada

 Richest (High expressivity)

 ML/OCaml
 Haskell

◆□▶ ◆□▶ ◆三▶ ◆三▶ 三三 のへで

Why have rich type systems?

- General purpose programming languages impose a set of constraints
 - int may not be stored into a char
- Applications and APIs impose a set of logical constraints
 - Mass of an object can never be negative
 - free(ptr) must not be called twice on the same ptr value
- Application programmers must check these constraints manually
 - Although encapsulation in OOP helps
- Can we get the compiler to check application-level constraints for us?
 - without knowing anything about the application?
 - i.e. a general-purpose facility to impose logical application-defined constraints

Rust

Rust is a systems programming language from Mozilla

- Replacement for C/C++
- No garbage collector
- "Bare-metal" programming ability
- Unlike C, Rust provides memory safety
 - No NULL pointer deference errors
 - No use-after-free
 - No double-free
 - etc.

Rust uses its type system to impose these constraints

Rust checks types statically, so programs with these errors fail to compile.

◆□▶ ◆□▶ ◆三▶ ◆三▶ 三三 のへで

 Rust's mechanism is not purely type-based, it also uses additional analyses

Compilers and Type Systems

Compilers perform the following type-related tasks:

- Type checking
 - Does the program obey the typing rules of the language?
- Type inference
 - What is the type of each expression, variable, function, etc.?

◆□▶ ◆□▶ ◆三▶ ◆三▶ 三三 のへで

Outline

Types

Type Inference

Unification

Postscript

| ◆ □ ▶ | ◆ 酉 ▶ | ◆ 酉 ▶ | ◆ 酉 ● | ⑦ � @

Inferring types

- Most languages assign types to values
- Some require programmers to specify the type for variables

◆□▶ ◆□▶ ◆三▶ ◆三▶ 三三 のへで

- C, C++ (until recently)
- Some infer types of each variable automatically
 - even for polymorphic types
 - famous example: (Standard) ML

Steps for type inference

- Treat unknown types as type variables
 - We will use Greek alphabets for type variables

- Note: distinct from program variables
- Write a set of equations involving type variables
- Solve the set of equations

Example #1

a = 0.5b = a + 1.0

- typevar(0.5) = κ_1
- typevar(a) = α
- typevar(b) = β
- typevar(1.0) = κ_2
- typevar(a + 1.0) = η

◆□▶ ◆□▶ ◆三▶ ◆三▶ ○○ のへで

Example #1: Equations

$$\begin{aligned} \text{typevar}(0.5) &= \kappa_1 = \texttt{Float} \\ \text{typevar}(a) &= \alpha = \kappa_1 \\ \text{typevar}(b) &= \beta = \eta \\ \text{typevar}(1.0) &= \kappa_2 = \texttt{Float} \\ \text{typevar}(a+1.0) &= \eta = +(\alpha, \kappa_2) \\ +(\gamma, \gamma) &\to \gamma \\ \alpha &= \kappa_2 \end{aligned}$$

◆□▶ ◆□▶ ◆臣▶ ◆臣▶ 臣 の�?

Example #2

Consider the ML example:

```
fun length(x) =
    if null(x) then 0 else length(tl(x)) + 1;
```

Clearly, length is a function of type α' → β, where typeof(x) = α'

◆□▶ ◆□▶ ◆三▶ ◆三▶ 三三 のへで

ls α' a fixed type? Consider the two uses:

length([1, 2, 3])

Example #2: Polymorphic Functions

- The type α' can be written as $list(\alpha)$
- ▶ So, length is a function of type $\forall \alpha \operatorname{list}(\alpha) \rightarrow \beta$

◆□▶ ◆□▶ ◆臣▶ ◆臣▶ 臣 のへで

Example #2: Equations and solving them

EXPR: TYPE UNIFY length: $\beta \rightarrow \gamma$ *x*: β if: bool $\times \alpha_i \times \alpha_i \to \alpha_i$ *null* : $list(\alpha_n) \rightarrow bool$ null(x) : bool $list(\alpha_n) = \beta$ 0: int $\alpha_i = \text{int}$ +: int \times int \rightarrow int $t : \operatorname{list}(\alpha_t) \to \operatorname{list}(\alpha_t)$ t(x) : list(α_t) $list(\alpha_t) = list(\alpha_n)$ $length(tl(x)): \gamma$ $\gamma = int$ 1: int length(tl(x)) + 1: int if(...) : int Note α_n remains in the final type, so we add a $\forall \alpha_n$, making this a polymorphic type. So length is $\forall \alpha \text{list}(\alpha) \rightarrow \text{int}$

Unify?

Unification is a procedure to symbolically manipulate equations to make them "equal".

- No variables in equations, only constants
 - 5 = 5, is unified
 - 6 = 9, can't be unified
- Variables in equations
 - Find a substitution S that maps each type variable x in the equations to a type expression, $S[x \rightarrow e]$
 - Let S(t) be the equation resulting from replacing all variables y in t with S[y]

◆□▶ ◆□▶ ◆注▶ ◆注▶ 注 のへで

Then, S is a unifier for two equations t₁ and t₂, if S(t₁) = S(t₂)

Outline

Types

Type Inference

Unification

Postscript

Compute a unifier to unify the equations below:

$$\begin{array}{rcl} ((\alpha_1 \to \alpha_2) \times \operatorname{list}(\alpha_3)) & \to & \operatorname{list}(\alpha_2) \\ ((\alpha_3 \to \alpha_4) \times \operatorname{list}(\alpha_3)) & \to & \alpha_5 \end{array}$$

◆□▶ ◆□▶ ◆臣▶ ◆臣▶ 臣 の�?

Unifier

X	S(x)
α_1	α_1
α_2	α_2
α_3	α_1
$lpha_{4}$	α_2
α_{5}	$list(\alpha_2)$

Applying S(x) to both the equations leads to the unified equation:

$$((\alpha_1 \to \alpha_2) \times \operatorname{list}(\alpha_1)) \to \operatorname{list}(\alpha_2)$$

◆□▶ ◆□▶ ◆臣▶ ◆臣▶ 臣 のへで

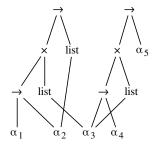
Type Graphs



For the unification algorithm, we'll first build type graphs for the type equations we've seen:

- ▶ Internal nodes are constructors $(\rightarrow, \times, \text{list})$
- Leaf nodes are type variables $(\alpha_1, \alpha_2, \alpha_3, ...)$
- Edges connect constructors to their arguments

Actual Type Graph



This is the actual type graph that is formed for both the type equations. The shared edges between the graphs represent shared type variables.

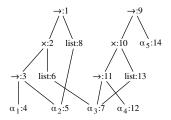
High-level Unification Algorithm

Goal is to generate equivalence classes

- Two nodes are in the same equivalence class if they can be unified
- Equivalence classes are identified by a representative node
- A node is trivially unifiable with itself
- Non-variable nodes must be of same type to be unifiable
- Basic algorithm is an asymmetric variant of the union-find data-structure

・ロト ・ 日 ・ ・ ヨ ・ ・ ヨ ・ うへで

Setup



Each node is initially in its own equivalence class, indicated by a number

・ロト ・四ト ・ヨト ・ヨト

æ

 Ultimately, nodes that are equivalent will have the same number

Unification Algorithm

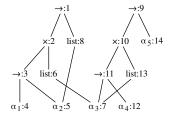
```
def unify(node m, node n):
    s = find(m)
    t = find(n)
    if (s == t): return True
    if (s and t are the same basic type): return True
    if (s(s1, s2) and t(t1, t2) are binary op-nodes with
                                    the same operator):
         union_asym(s, t) # speculative
         return unify(s1, t1) and unify(s2, t2)
    if (s or t is a variable):
        union_asym(s, t)
        return True
```

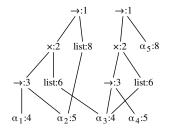
◆□ → ◆□ → ◆ = → ◆ = → ○ へ ⊙

return False

Figure 6.32 in the Dragon Book.

Unification





(□) (@) (E) (E) E

Outline

Types

Type Inference

Unification

Postscript

References

Chapter 6 of the Dragon Book

- Section 6.5
- Martelli and Montanari, 1982, An Efficient Unification Algorithm

◆□▶ ◆□▶ ◆三▶ ◆三▶ 三三 のへで

- Good introductory tutorials with Python code:
 - Unification
 - Type Inference