CSC2/452 Computer Organization Virtual Memory

Sreepathi Pai

URCS

October 30, 2019

◆□▶ ◆□▶ ◆臣▶ ◆臣▶ 臣 のへで

Outline

Administrivia

Recap

Memory Virtualization

x86-64 Implementation of Virtual Memory

◆□▶ ◆□▶ ◆臣▶ ◆臣▶ 臣 のへで

OS implementation of virtual memory

Outline

Administrivia

Recap

Memory Virtualization

x86-64 Implementation of Virtual Memory

< □ > < □ > < □ > < □ > < □ > .

12

OS implementation of virtual memory

Administrivia

Assignment #3 is already out
 Due Nov 8, 2019 at 7PM

- ► Homework #5 out today
 - Due Monday, Nov 11
 - I have printed copies with me today

◆□▶ ◆□▶ ◆三▶ ◆三▶ 三三 のへで

Outline

Administrivia

Recap

Memory Virtualization

x86-64 Implementation of Virtual Memory

・ロト ・御ト ・モト ・モト

2

OS implementation of virtual memory

The OS and virtualization

 The operating system and CPU cooperate to perform virtualization

◆□▶ ◆□▶ ◆三▶ ◆三▶ 三三 のへで

- CPU virtualization
 - Time sharing
- Memory virtualization
 - Today

Outline

Administrivia

Recap

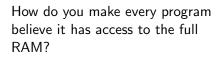
Memory Virtualization

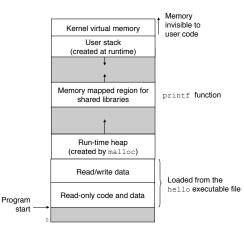
x86-64 Implementation of Virtual Memory

< □ > < □ > < □ > < □ > < □ > < □ > < □ > < □ > □ Ξ

OS implementation of virtual memory

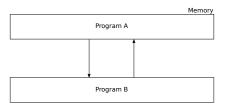
The High-Level Problem





◆□▶ ◆□▶ ◆三▶ ◆三▶ ○○○

Time Sharing



- Program A starts executing with full access to memory
- Timer interrupt
- All memory for Program A is copied to "swap area"
 - swap area could be hard disk, for example
- All memory for Program B is loaded from "swap area"
- Program B starts executing
- Repeat

The Problem with Time Sharing

- My laptop has 8GB of RAM
 - Worst case save and restore data size

- My HDD writes about 500MB/s
- 16s to save full contents of memory
- ▶ 16s to load full contents of memory
- 32s to switch between programs

Space Sharing

Memory

< □ > < □ > < □ > < □ > < □ > < □ > < □ > < □ > □ Ξ

Program A Program B	Empty
---------------------	-------

- Divide memory into portions
- Each program gets some portion of memory

The Problems with Space Sharing: #1

Memory

◆□▶ ◆□▶ ◆臣▶ ◆臣▶ 臣 のへで

Program A	Program B	Empty
-----------	-----------	-------

How do we size each portion?

Fixed-size allocations waste space

Problem #2: Contiguous address space requirements

Memory

< □ > < @ > < 注 > < 注 > ... 注

Program A	Program B	Program A

Can't change size of allocations as programs are running

- Atleast not easily
- Need contiguous address spaces

Think of an array that is bigger than each portion, but smaller than two portions combined

Problem #3: Can't move allocations

Memory

◆□▶ ◆□▶ ◆臣▶ ◆臣▶ 臣 のへで

Program B	Program A

- Can't move allocations
 - Pointers in programs would need to be updated

Adding a Translation Layer

- Programs need to see one contiguous address space
 We will call this the virtual address space
- We will translate from this virtual address space to actual physical address space
- Programs use virtual addresses, only the OS sees physical addresses

◆□▶ ◆□▶ ◆三▶ ◆三▶ 三三 のへで

Virtual and Physical Addresses

 A virtual address and a physical address are "physically" indistinguishable

- Both are 64-bit
- However, virtual addresses span the whole 64-bit range
- Physical addresses only span the actual amount of physical memory present
- All addresses used in programs are virtual
 - Except in very special cases when values of virtual addresses and its translated physical address are the same
 - Usually, when doing I/O with devices that don't understand virtual addresses

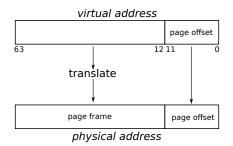
◆□▶ ◆□▶ ◆臣▶ ◆臣▶ 臣 の�?

Translation Granularity

- We could translate any virtual address to any physical address
 - I.e. at byte level granularity
- But, it is more efficient to translate larger regions of memory
- Memory is divided into non-overlapping contiguous regions called *pages*
 - Most common page size is 4096 bytes (or 4KB)
 - But modern systems support large (or huge) pages (2MB or more)

◆□▶ ◆□▶ ◆臣▶ ◆臣▶ 臣 の�?

The Memory Management Unit



- A load or store instruction uses virtual addresses
- The memory management unit (MMU) translates this virtual address to a physical address
 - Nearly everything "downstream" of the MMU sees physical addresses

<ロト <四ト <注入 <注下 <注下 <

Who maintains the translations?

- Although the CPU performs the translations, they are actually set up by the OS
- Page translations can change
 - Virtual address remains the same
 - Physical address changes
- This allows:
 - Allocation sizes to shrink and grow at page size granularity

◆□▶ ◆□▶ ◆臣▶ ◆臣▶ 臣 の�?

Physical addresses can be non-contiguous

Swapping Pages Out

The OS can mark virtual addresses as "not present"

The pages corresponding to these virtual addresses are not "mapped in"

Their contents may be on disk

No physical addresses are assigned to these virtual addresses

Accessing these "swapped out" pages causes a page fault

 CPU "suspends" processing of load/store instruction that caused fault

MMU notifies OS

Swapping Pages Back In

When the OS receives a page fault notification, it can:

- identify a page in physical memory
- create a new mapping from the faulting virtual address to this page

◆□▶ ◆□▶ ◆注▶ ◆注▶ 注 のへで

- load the contents of the newly mapped page from disk (if it was swapped out)
- tell MMU that a new mapping has been set up
- CPU can then resume processing of load/store instruction

Summary

- Virtual memory uses a virtual address space
 - One, contiguous, linear address space
- Addresses are in the virtual address space are translated to physical addresses at page granularity
- Translations are setup by OS
- CPU MMU performs the translation on every load/store
- Virtual addresses can be marked as not present
 - Allows system to support allocating more physical memory than actually present!
 - CPU notifies OS whenever these addresses are accessed
- Programs do not notice these translations (except as loss in performance)

Outline

Administrivia

Recap

Memory Virtualization

x86-64 Implementation of Virtual Memory

(=) (

OS implementation of virtual memory

x86-64 VM Implementation

Pages are 4KB (4096 bytes) in size

- How many bits?
- Also supports 2MB and 1GB pages, but we will not discuss these
- Uses a structure called a page table to maintain translations
 - Note, current implementations only use 48-bit virtual addresses

◆□▶ ◆□▶ ◆注▶ ◆注▶ 注 のへで

How many entries in page table?

x86-64 Page Table Design

- 12 bits for offset within page (4096 bytes)
- 36 bits remaining
 - 16 bits not used in current x86-64 implementations
- ▶ Page table will contain 2³⁶ entries
 - Each program will require 8×2^{36} bytes for its page table

(日) (문) (문) (문) (문)

How much is this?

Space requirements for the page table

512GB

- Ideally, we only need to store as many translations as there are physical pages
 - e.g., if 8GB physical RAM, then 2097152 pages, so 16MB for page table entries


- Called an inverted page table design
- Not used by x86-64

Hierarchical Page Tables

Instead of a single page table, multi-level page tables are used

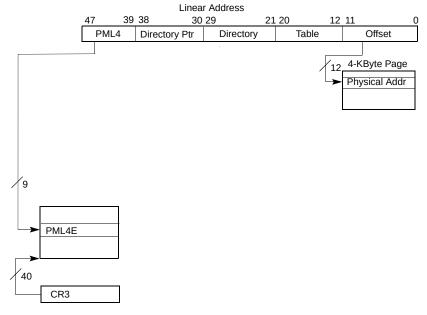
- On the x86-64, each level contains 512 entries
 - How many bits required to index into each level?
 - How many levels (given we have 36 bits)?
- Each entry is 64-bits wide
 - Total size of each level?
- NOTE: (updated after class), x86-64 supports 52-bits in physical addresses

Translation: Goal

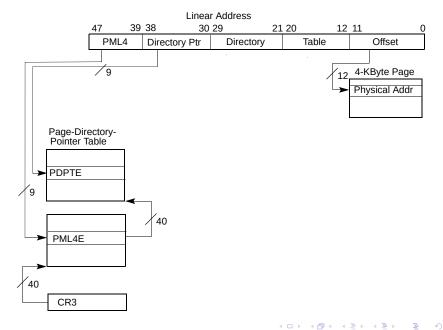


(□) (@) (E) (E) (E)

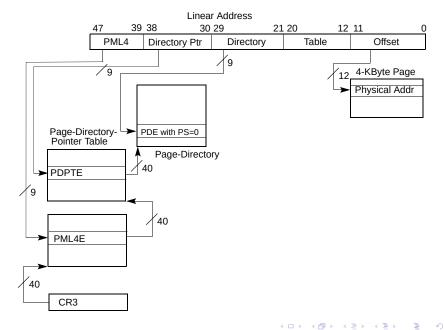
Translation: First level



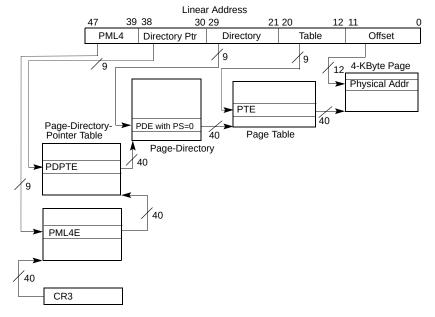
Translation: Second level



Translation: Third level



Translation: Fourth level



▲□▶ ▲圖▶ ▲目▶ ▲目▶ 目 のへで

Space requirements for multi-level page tables

- Each level contains 512 8-byte entries containing physical addresses
 - 4096 bytes
- A minimal program could get away with 4096*4 bytes for the page tables
 - No need for 512GB or even 16MB
- Note some of these levels can be "paged out"
 - I.e. each entry in these tables contains a present bit

◆□▶ ◆□▶ ◆注▶ ◆注▶ 注 のへで

Translation Overheads

- Translating one memory address requires reading 4 other addresses!
 - This is called a "page table walk", performed by the MMU

◆□▶ ◆□▶ ◆三▶ ◆三▶ 三三 のへで

Can we avoid reading the page table on every read access?

The Translation Look-aside Buffer (TLB)

- The TLB is a small cache used by the MMU
 - Usually fewer than 10 entries, fully associative
- It caches the contents of final translation
 - Must be invalidated whenever the translation changes (the invlpg instruction)

◆□▶ ◆□▶ ◆注▶ ◆注▶ 注 のへで

- MMU checks TLB if it contains translation
 - If it does, no page table walk is performed

Entry formats

6 3	666665151515151515151515151515151515151									
	Reserved ² Address of PML4 table			Ignore	P P		CR3			
X D 3	I	Ignored	Rsvd.	Address	Address of page-directory-pointer table			s I P P U R g A CWU / D T / SW	1	PML4E: present
Ignored						0	PML4E: not present			
X D	Prot. Key ⁴	Ignored	Rsvd.	Address of 1GB page frame			P A Ign. G <u>1</u> T	DT/-W		PDPTE: 1GB page
X D	I	Ignored	Rsvd.	4	Address of page directory Ign. 0 g A CW/0 / n D T/9 V			1	PDPTE: page directory	
lgnored					0	PDTPE: not present				
X D	Prot. Key ⁴	Ignored	Rsvd.		tress of age frame	Reserved	P A Ign. G <u>1</u> T	DT/3W		PDE: 2MB page
X D	I	Ignored	Rsvd.	Address of page table Ign. 0 g A CWU n D T		1	PDE: page table			
Ignored						0	PDE: not present			
X D	Prot. Key ⁴	Ignored	Rsvd.	Address of 4KB page frame Ign. GA DA CWUS		1	PTE: 4KB page			
	Ignared				٥	PTE: not present				

Page Permissions

U/S: User/Supervisor

- if this bit is 0, a user-space process cannot read/write this page
- this is how the kernel protects itself from user programs (among other "defenses")
- R/W: Read/Write
 - if this bit is 0, this page cannot be written
 - e.g. pages containing code or read-only data
- XD: eXecute Disable (Intel terminology)
 - if this bit is 1 and the machine supports XD, then instructions cannot be fetched from this page

Attempting to perform forbidden actions causes the CPU to generate a fault.

How Caches Change with Virtual Memory

Should you use virtual addresses to index the cache?
 Should you do this at all levels?

Which address should the tag be constructed from?

◆□▶ ◆□▶ ◆注▶ ◆注▶ 注 のへで

Virtual or physical?

How Prefetchers Change with Virtual Memory

- Recall, a prefetcher fetches data before it is required
- What happens if a prefetcher tries to fetch data from a page that is swapped out?

◆□▶ ◆□▶ ◆三▶ ◆三▶ 三三 のへで

Outline

Administrivia

Recap

Memory Virtualization

x86-64 Implementation of Virtual Memory

(=) (

OS implementation of virtual memory

OS Implementations of Virtual Memory







References and Acknowledgements

Chapter 9

- Acknowledgements
 - Figure of memory layout from the textbook
 - Figures of page tables and page table entries from Intel Software Developers Manual, Vol 3, System Programming Guide