CSC2/452 Computer Organization The Processor Pipeline and Performance

Sreepathi Pai

URCS

October 21, 2019

◆□▶ ◆□▶ ◆臣▶ ◆臣▶ 臣 のへで

Outline

Recap

More Pipeline Details

Software and the Pipeline

RAM



Outline

Recap

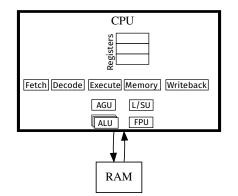
More Pipeline Details

Software and the Pipeline

RAM



CPU and RAM



◆□▶ ◆□▶ ◆三▶ ◆三▶ 三三 のへで

Outline

Recap

More Pipeline Details

Software and the Pipeline

RAM



Cycle

- Most digital circuits operate on a clock
- Inputs are read/written on a clock pulse
- The time between two consecutive clock pulses is called a cycle
 - Shorter cycles imply higher frequencies
 - A cycle is roughly a step
- Time for a circuit to do its task is usually expressed in cycles
 - Number of steps to do a task
- Moore's law allowed higher frequencies
 - Same number of steps/cycles, but 2x the speed if frequency doubled

◆□▶ ◆□▶ ◆目▶ ◆目▶ 目 のへで

Bypassing and Forwarding









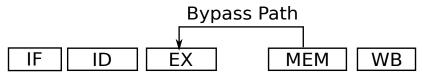
<ロ> (四) (四) (三) (三) (三)



- 2

- Results are written to register file in WB stage
- So the sequence addq %rax, %rbx ; subq %rbx, %rcx will have to stall to allow the add to reach the WB stage
 - Usually by inserting bubbles in between the two instructions

Bypassing and Forwarding



- Results are bypassed (or forwarded, in time) to the next instruction
- Now the sequence addq %rax, %rbx ; subq %rbx, %rcx will not stall

<ロト <四ト <注入 <注下 <注下 <

MEM will forward results to EX

Outline

Recap

More Pipeline Details

Software and the Pipeline

RAM

◆□▶ ◆□▶ ◆三▶ ◆三▶ 三三 のへで

Goals: Minimize Time

$$T = \frac{W \times t}{P}$$

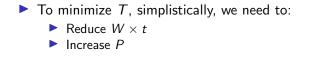
Minimize T

in a pipelined machine, how should we write code to minimize T?

◆□▶ ◆□▶ ◆三▶ ◆三▶ ○○ ○○○

how can we measure the effectiveness of our methods?

Minimizing *T*



The Profiler

A profiler is a tool that tells you where most of the time in your program is being spent

- Different levels of information reporting
 - Instructions
 - Lines of code
 - Functions (most common reporting)
- Tools
 - gprof, you must compile your code as gcc -pg [See textbook for an extended example]

◆□▶ ◆□▶ ◆注▶ ◆注▶ 注 のへで

 Linux perf (with its perf record and perf report subcommand)

Using the Profiler

- The profiler tells you which part of the code takes the most time
 - Sometimes called a "hot region"
 - Often this is a loop, so called a "hot loop"
- Performance optimization usually focuses on reducing the time for this region
- Profiler results can be used to find upper bounds on speed up possible
 - If a code takes 50% of the time, maximum speedup is 2x
 - ▶ If a code takes 90% of the time, maximum speedup is 10x
 - If a code takes 99% of the time, maximum speedup is 100x

◆□▶ ◆□▶ ◆注▶ ◆注▶ 注 のへで

If a code takes 75% of the time, what is the maximum speedup?

Timing Regions of Code

```
start = timer();
for(i = 0; i < 10000; i++) {
    // loop body
}
stop = timer();
duration = start - stop;
```

- You can also time individual pieces of code
- Bracket the code with the correct form of timer() function

- There is no such function called timer
- There are many different timer functions available
- Usually interest in measuring two things:
 - Physical Time (i.e. seconds)
 - Cycles (can be converted to physical time)

Counting cycles

- Most processors keep a count of cycles they've been executing for
- The current value of cycle can be read through an instruction
 - RDTSC on x86 processors (Read Time Stamp Counter)
- Get cycles at beginning of region, and again at end of region, subtract
 - timer() in this case is RDTSC
- RDTSC is useful for very tiny regions of code
 - Using it correctly is hard because instructions can execute out-of-order

- Difficult to identify "beginning" and "end" of region
- Intel has a whitepaper on using RDTSC correctly

Timing regions

- Get time at beginning of region, and again at end of region, subtract
 - We're hoping the region is large enough that errors due to out-of-order execution are relatively small
- Different timer() functions to get time
- gettimeofday returns current time of day
 - DO NOT USE THIS FUNCTION FOR TIMING CODE
- clock_gettime POSIX timers
 - supports multiple clocks
 - for timing, use CLOCK_MONOTONIC_RAW on Linux
 - CLOCK_MONOTONIC is appropriate on other systems

◆□▶ ◆□▶ ◆目▶ ◆目▶ 目 のへで

Performance Counters

- Nearly every processor contains a "Performance Monitoring Unit" (PMU)
- Counts events happening inside the processor
 - Can be used to explain performance
- Linux perf can be used to access these counters
- The Performance API library (PAPI) also provides functions to get counters for regions of code

Data Dependences

```
clock_gettime(CLOCK_MONOTONIC_RAW, &start);
v3[0] = v1[0] + v2[0];
for(i = 1; i < N; i++) {
 v3[i] = v1[i] + v2[i] + v3[i-1];
}
```

clock_gettime(CLOCK_MONOTONIC_RAW, &end);

- We're adding two arrays and a running sum
- N is on the order of millions
- On my laptop, this takes around 0.026 seconds (i.e. 26 milliseconds)

Data Dependences: Rewritten

```
clock_gettime(CLOCK_MONOTONIC_RAW, &start);
v3[0] = v1[0] + v2[0];
t = v3[0];
for(i = 1; i < N; i++) {
  v3[i] = v1[i] + v2[i] + t;
  t = v3[i];
}
```

clock_gettime(CLOCK_MONOTONIC_RAW, &end);

- We're adding two arrays and a running sum
- N is on the order of millions
- On my laptop, this takes around 0.011 seconds (i.e. 11ms)

Possible Reasons

 Although both loops have a long dependency, one is a dependency through a register (t) and the other is through memory (v3[i-1])

Here is the output of "perf stat -e cycle_activity.stalls_mem_any -r 10"

With v3[i]:

40,911,600 cycle_activity.stalls_mem_any (+- 1.97%)

With t:

35,815,916 cycle_activity.stalls_mem_any (+- 1.25%) (there are *lots* of other events in the PMU, this is unlikely the sole explanation)

Control Dependences

(Adapted from an example on StackOverflow)

```
clock_gettime(CLOCK_MONOTONIC_RAW, &start);
```

```
// repeat to amplify effects
for(int j = 0; j < 10000; j++) {
  for(i = 0; i < N; i++) {
    if(p[i] >= 128)
        sum = sum + p[i];
  }
}
```

clock_gettime(CLOCK_MONOTONIC_RAW, &end);

The array p[i] contains N = 65536 random numbers between 0 to 256.

We run the loop as is:

SORT: 0 sum: 62956660000 Time: 6.048150391s

We run the loop after sorting the array:

◆□▶ ◆□▶ ◆注▶ ◆注▶ 注 のへで

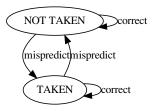
SORT: 1 sum: 62956660000 Time: 1.730157287s

The Branch

```
if(p[i] >= 128)
sum = sum + p[i];
```

- This branch introduces a control dependence, which adds to sum in only 50% of the iterations.
- The CPU uses branch prediction to deal with control dependences
- However, this branch is extremely hard to predict (it was constructed that way!)

A simple branch predictor



- A branch predictor can be seen as a finite-state machine with two states
 - TAKEN: the branch is predicted to be taken
 - NOT TAKEN: the branch is predicted to be not taken
- The machine's initial state can be any of these two states
- When a branch is mispredicted, the machine transitions to the other state

▲口> ▲圖> ▲理> ▲理> 三理 ---

The current state is stored on a per-branch basis

Looking at branch behaviour using perf

When sorted, the branch is easy to predict – it is false in the beginning of the array, and switches to true later:

| 1,317,442,105 | branches | # | 761.098 M/sec |
|-----------------------------|------------------|---|-----------------------|
| 384,689 | branch-misses | # | 0.03% of all branch |
| When not sorted, it is very | hard to predict: | | |
| 1,313,673,245 | branches | | 217.699 M/sec |
| 327,534,242 | branch-misses | | 24.93% of all branche |

◆□▶ ◆□▶ ◆三▶ ◆三▶ 三三 のへで

(note: this includes all branches, including those from the loop, which are predicted well)

Outline

Recap

More Pipeline Details

Software and the Pipeline

RAM



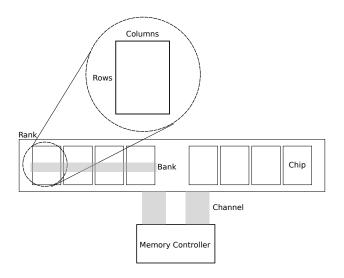
DRAM Organization

Most RAM in today's machines is Dynamic RAM (DRAM)

- Volatile, loses contents when powered off
- High density, usually requires just a transistor and a capacitor to implement
- Dynamic, contents of "memory cell" decay with time, must be refreshed periodically
- Organization
 - DIMM (Dual Inline Memory Module, what you can purchase)

- Rank a set of banks addressed simultaneously
- Bank a (usually 2D) fixed size array
- Array memory cells

DRAM Organization (contd.)



◆□▶ ◆□▶ ◆臣▶ ◆臣▶ 臣 のへで

Addressing RAM

- Most programs only look at virtual addresses
 - Addresses from 0 to $2^n 1$, where n = 64 on most modern systems
- These addresses are translated to physical addresses
 - Usually 48-bits on today's systems (about 256 TiB)
 - Physical addresses go from 0 to M where M is the size of memory in bytes

◆□▶ ◆□▶ ◆三▶ ◆三▶ 三三 のへで

- DDR3 RAM (Double Dual Rate RAM) usually transfers 64 bits (8 bytes) of data at a time
 - Called a row

Mapping Virtual to Physical Addresses

Problem: We must take 64-bits of (linear) virtual memory address and map it to physical memory.

◆□▶ ◆□▶ ◆三▶ ◆三▶ 三三 のへで

- Physical memory is organized as:
 - Memory Controller interfaces CPU to memory
 - Channel path to transfer 64-bits at a time
 - Rank
 - Bank
 - Row
 - Column

Creating Addresses

- Ranks: 2
- ▶ Rows: 2¹³
- ► Columns: 2¹¹

◆□▶ ◆□▶ ◆臣▶ ◆臣▶ 臣 のへで

Banks: 16

How many bits?

Example Mapping

Virtual Address

| Physical Address | | | | | | | |
|------------------|-----|-----|------|-------|---------------|--|--|
| | MC# | Row | Bank | Chan. | Column + Byte | | |

Most mappings are proprietary and not documented

- General goal is to maximize bandwidth and throughput
 - Usually by increasing parallelism
 - Spread data over chips, so data can be collected simultaneously from multiple chips

Matrix Multiply – IJK

Multiplying two matrices:
A (m × n)
B (n × k)
C (m × k) [result]
Here: m = n = k
for(ii = 0; ii < m; ii++)
for(jj = 0; jj < n; jj++)
for(kk = 0; kk < k; kk++)
C[ii * k + kk] += A[ii * n + jj] * B[jj * k + kk];

◆□▶ ◆□▶ ◆三▶ ◆三▶ 三三 のへで

Matrix Multiply – IKJ

◆□▶ ◆□▶ ◆臣▶ ◆臣▶ 臣 の�?

Performance of the two versions?

on 1024x1024 matrices of ints

▲□▶ ▲圖▶ ▲目▶ ▲目▶ 目 のへで

- which is faster?
- ▶ by how much?

Performance of the two versions

- on 1024×1024 matrices
- Time for IJK: 0.554 s ± 0.003s (95% CI)
- Time for IKJ: 6.618 s ± 0.032s (95% CI)

What caused the nearly 12X slowdown?

Matrix Multiply has a large number of arithmetic operations

- But the number of operations did not change
- Matrix Multiply also refers to a large number of array elements
 - Order in which they access elements changed
 - But why should this matter?

Next Class

Caches and the Memory Hierarchy

◆□▶ ◆□▶ ◆臣▶ ◆臣▶ 臣 の�?