CSC2/455 Software Analysis and Improvement Interprocedural Analyses - II

Sreepathi Pai

Mar 4, 2024

URCS

Outline

Interprocedural Analyses

Region-based Analysis Framework

Interprocedural Points-to Analysis

Postscript

Outline

Interprocedural Analyses

Region-based Analysis Framework

Interprocedural Points-to Analysis

Postscript

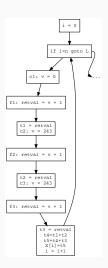
Cloning-based Context-Sensitive Analysis

```
for(i = 0; i < n; i++) {
   t1 = f1(0);
c1:
c2: t2 = f2(243);
c3: t3 = f3(243):
       X[i] = t1 + t2 + t3;
  int f1(int v) {
      return (v+1):
  int f2(int v) {
      return (v+1);
  int f3(int v) {
      return (v+1);
```

- Create a clone for each unique calling context and then apply context-insensitive analysis
- Is this the same as inlining?
 - See textbook for a differentiating example

CFG after context-sensitive cloning





The CFG on the left does not distinguish context, the one on the right does

k-level Context-Sensitive Analysis

```
for(i = 0; i < n; i++) {
c1: t1 = g(0);
c2: t2 = g(243);
c3: t3 = g(243);
        X[i] = t1 + t2 + t3;
  int g(int v) {
      if(v > 1)
         return f(v);
      else
         return (v+1);
  int f(int v) {
      return (v+2);
```

To what depth shall we clone functions?

k-level Context-sensitive analysis

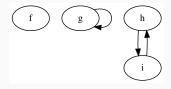
- A function call may be distinguished by its context
 - Calling functions or
 - Call-sites (i.e. call stack)
- If we do not distinguish contexts,
 - context-insensitive
 - k = 0
- Different values of k may yield different precision
- No value of k may be sufficient
 - recursive function calls
 - indirect function calls

Some numbers

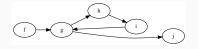
- If there are *N* functions in a program, how many calling contexts are possible
 - if no recursion is involved?
 - if recursion is involved?

Handling Recursion in Contexts

- Consider nodes in a call graph
 - non-recursive functions
 - self-recursive functions
 - mutually recursive functions
- Look for strongly-connected components
 - trivial (non-recursive)
 - non-trivial (the latter two)



Methods to "finitize" Recursion



- Model them using regular expressions
 - f(g h i)*j
- Eliminate all call information within SCC
 - f g j

Have contexts, will analyze!

- Cloning-based analysis
 - Clone functions, once per context
 - Followed by context-insensitive analysis
- Summary-based analysis
 - (Bottom-up phase) Compute summaries of each function for an analysis (e.g. constant propagation) in terms of input parameters
 - (Top-down phase) Pass inputs to summaries, one per context
 OR merge contexts using meet operator
 - Based on Region-based analysis

Outline

Interprocedural Analyses

Region-based Analysis Framework

Interprocedural Points-to Analysis

Postscript

Region-based Analysis Framework

- Operates on regions of the control flow graph
- A region is defined (informally) as a portion of code with a single entry and single exit
 - · Basic blocks are regions
- Recall we need to iterate (in iterative data flow analysis, IDFA) because of loops
- Can we get rid of loops in some way?

Region

A region is a subset N of the nodes, and E of the edges of a (control) flow graph such that:

- There is a header node h that dominates all nodes in N
- If there is a path from m to n that does not go through h, then $m \in N$
- E is the set of edges that connect two nodes n_1 and n_2 in N
 - edges into h from outside the region are not part of E

Additionally, if the flow graph is *reducible*, we can organize the regions into a hierarchy

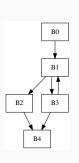
Reducible Graphs

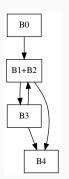
The T1–T2 definition of reducible graphs:

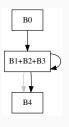
- T1: Remove all self edges on a node
- T2: If a node n has a single predecessor m, combine them into a single node x. Edges into m and out of n are connected to x instead.
- Repeat until neither T1 nor T2 can be applied

A graph is a reducible if at the end of the above procedure the entire graph is reduced to a single node.

Example: Repeated applications of T2

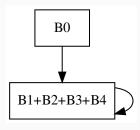








Example: Application of T1 and T2



B0+B1+B2+B3+B4

Non-reducible (or Irreducible) graphs

- Structured code usually produces reducible graphs
- Can you construct an irreducible graph?
- Textbook details some ways of transforming irreducible graphs into reducible graphs

Region Hierarchy

- The smallest regions form *leaf* regions
 - Basic blocks are leaf regions
- Using a process similar to T1/T2 we combine regions into bigger regions
- Until we obtain a single large region

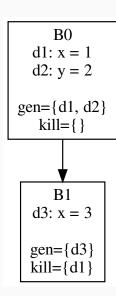
The largest region (i.e. final node) has no loops, and if we could construct an appropriate transfer function, we could analyze this region just as we analyze a basic block.

Basic ideas

- If the region consists of a "linear" sequence of basic blocks
 - Say B₁ followed by B₂, with transfer functions f₁ and f₂ respectively
 - We need to construct the composition $f_2 \circ f_1$
 - This can be extended to regions, i.e. if we have a linear sequence of regions
- If you encounter alternate paths (akin to join nodes)
 - Apply the meet operator on the transfer functions (not the values!)
 - i.e. $(f_1 \wedge_f f_2)(x)$, which is defined as $f_1(x) \wedge f_2(x)$
 - \bullet Note the second \wedge is the meet operator on data-flow values

Example: Composition for Reaching Definitions

- Recall that reaching definitions has a gen, kill form for its transfer functions
 - $f_b(x) = gen_b \cup (x kill_b)$
- Here:
 - $f_1(x) = \{d1, d2\} \cup (x \emptyset)$
 - $f_2(x) = \{d3\} \cup (x \{d1\})$
- The composed function is:
 - $(f_2 \circ f_1)(x) = \{d2, d3\} \cup (x \{d1\})$
 - Which is also in gen-kill form



Working out the composed gen-kill form

- Here:
 - $f_1(x) = \{d1, d2\} \cup (x \emptyset)$
 - $f_2(x) = \{d3\} \cup (x \{d1\})$
- Working it out:
 - $f_2(f_1(x)) = \{d3\} \cup ((\{d1, d2\} \cup (x \emptyset)) \{d1\})$
- Symbolic form worked out in the textbook

For gen-kill form

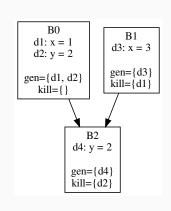
- Composition for gen-kill form is then
 - kill_o: Union of all kill sets
 - geno: Union of all gen sets killo
- $f_{\circ}(x) = gen_{\circ} \cup (x kill_{\circ})$

Meet for Reaching Definitions

- Merging B0 and B1, we would get:
 - $f_{B0}(x) = \{d1, d2\} \cup (x \emptyset)$

•
$$f_{B1}(x) = \{d3\} \cup (x - \{d1\})$$

- Recall that ∧ for reaching definitions is ∪
- $(f_{B0} \wedge_f f_{B1})(x) = f_{B0}(x) \cup f_{B1}(x)$
- $(f_{B0} \wedge_f f_{B1})(x) = \{d1, d2, d3\} \cup (x \emptyset)$
 - $gen_{\wedge} = gen_{B0} \cup gen_{B1}$
 - $kill_{\wedge} = kill_{B0} \cap kill_{B1} = \emptyset$
- $f_{\wedge}(x) = gen_{\wedge} \cup (x kill_{\wedge})$



Working out the meet

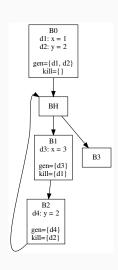
- $f_{B0}(x) = \{d1, d2\} \cup (x \emptyset)$
- $f_{B1}(x) = \{d3\} \cup (x \{d1\})$
- $(f_{B0} \wedge_f f_{B1})(x) = f_{B0}(x) \cup f_{B1}(x)$
 - $(\{d1, d2\} \cup (x \emptyset)) \cup (\{d3\} \cup (x \{d1\}))$
 - $\{d1, d2\} \cup \{d3\} \cup (x \emptyset) \cup (x \{d1\})$
 - $\{d1, d2, d3\} \cup (x (\emptyset \cap \{d1\}))$
- Hints:
 - $X Y = X \cap Y^C$
 - $(A^C \cup B^C) = (A \cap B)^C$

Loop regions for reaching definitions

- Loop region (L) is BH, B1, and B2
- If *L* is not executed:

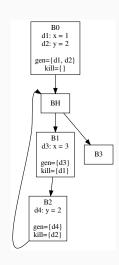
•
$$f_L^0(x) = x$$

- If *L* is executed once?
 - BH \rightarrow B1 \rightarrow B2 \rightarrow BH (ignore edge from B0 to BH)
 - $f_L^1(x) = \{d3, d4\} \cup (x \{d1, d2\})$
- If *L* is executed twice?
 - $f_L^2(x) = f_L(f_L(x))$
 - $f_L^2(x) = \{d3, d4\} \cup (x \{d1, d2\})$



Loop regions for reaching definitions (2)

- Loop region (L) is BH, B1, and B2
- We have:
 - $f_L^0(x) = x$
 - $f_L^1(x) = \{d3, d4\} \cup (x \{d1, d2\})$
 - $f_L^2(x) = f_L(f_L(x))$
 - $f_L^n(x) = \{d3, d4\} \cup (x \{d1, d2\})$
- The gen set for a loop is simply the gen set of its body, and likewise for its kill set



Dealing with loop regions

- If the region consists of a loop,
 - Compose the transfer functions for the body, obtaining f_{body}
 - Compute the effect of one iteration (or one cycle), f
 - Compute the closure of f, denoted f*
 - f* is the transfer function of the loop region
- $f^* = \bigwedge_{n>0} f^n$
 - f^n is f applied to itself n times
 - f^0 is loop does not execute, so identity
- Informally:
 - Compute the transfer function of not going into the loop (essentially, identity), meet it with
 - Compute the transfer function of executing the loop once, and meet it with
 - the transfer function of executing the loop twice, and meet it with
 - ...

Loop regions for Reaching Definitions

- $f^* = f^0 \wedge f^1 \wedge f^2 \dots$
- $f^* = x \cup (gen \cup (x kill)) \cup (gen \cup (x kill))...$
- $f^* = x \cup (gen \cup (x kill))$
- $f^* = x \cup gen \cup x$
- $f^* = gen \cup (x \emptyset)$

For a loop region, in reaching definitions, the transfer function (i.e., the closure) only generates definitions, but doesn't kill any definition

Why we need reducible graphs

- In reducible graphs:
 - loops are properly nested or are disjoint
- Repeat composition, meet and closure until you obtain the transfer function for the whole region

The Region-based Analysis Framework

- Compute regions of the flow graph
- Compute, in a bottom-up fashion (from innermost region to outermost), the transfer functions for each region
- Compute, in a top-down fashion (from outermost to innermost), the results of the analysis
- Algorithm 9.53 in the Dragon Book
- Work out Example 9.54 in the Dragon book
- Example 12.8 in the textbook uses summary-based analysis for interprocedural constant propagation

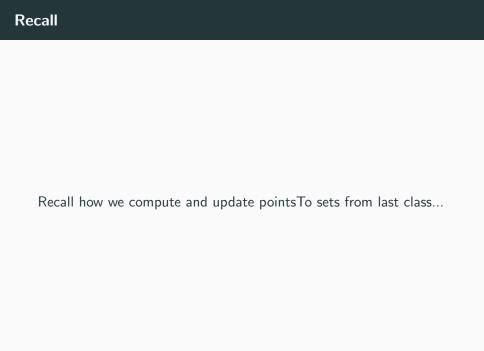
Outline

Interprocedural Analyses

Region-based Analysis Framework

Interprocedural Points-to Analysis

Postscript



Flavours

- Flow-sensitive/Flow-insensitive
- Context-insensitive
- Context-sensitive
 - Cloning-based
 - Summary-based

What the textbook describes

- Flow-insensitive
- Context-sensitive
 - With non-trivial SCCs treated as a single node
- Cloning-based

Additionally, the Dragon book formulates the points-to analysis as a (datalog) logical formula to be solved.

Dynamic Call Graph Construction

```
class t. {
    t n() { return new r(); } /* call site g */
class s extends t {
    t n() { return new s(); } /* call site h */
class r extends s {
    t n() { return new r(); } /* call site i */
main() {
                            /* call site j */
    t a = new t();
    a = a.n();
```

What is a potential call graph for a.n() from the points-to relationships?

Outline

Interprocedural Analyses

Region-based Analysis Framework

Interprocedural Points-to Analysis

Postscript

References

- Chapter 12 of the Dragon Book
 - Region-based analysis is from Chapter 9, Section 9.7
- Paper recommended:
 - Reps et al. "Precise interprocedural dataflow analysis via graph reachability"