Fast Dual Ring Queues*

Joseph Izraelevitz Michael L. Scott

Technical Report #990

Department of Computer Science, University of Rochester {jhi1,scott}@cs.rochester.edu

January 2014

Abstract

In this paper, we present two new FIFO dual queues. Like all dual queues, they arrange for dequeue operations to block when the queue is empty, and to complete in the original order when data becomes available. Compared to alternatives in which dequeues on an empty queue return an error code and force the caller to retry, dual queues provide a valuable guarantee of fairness.

Our algorithms, based on Morrison and Afek's LCRQ from PPoPP'13, outperform existing dual queues—notably the one in java.util.concurrent—by a factor of four to six. For both of our algorithms, we present extensions that guarantee lock freedom, albeit at some cost in performance.

1 Introduction

A container object (e.g., a queue) that supports insert (enqueue) and remove (dequeue) methods must address the question: what happens if the element one wants to remove is not present? The two obvious answers are to wait or to return an error code (or signal an exception). The latter option leads to spinning in applications that really need to wait (repeat until ($x = try_dequeue()$) != EMPTY). The former option is problematic in nonblocking algorithms: how can a method be nonblocking if it sometimes blocks?

Dual data structures, introduced by Scherer and Scott [10], extend the notion of nonblocking progress to *partial* methods—those that must wait for a precondition to hold. Informally, a partial method on a nonblocking dual structure is redefined to be a total method that either performs the original operation (if the precondition holds) or else modifies the data structure in a way that makes the caller's interest in the precondition (its *request*) visible to subsequent operations. In a busy-wait implementation, the request might be a pointer to a thread-local flag on which the stalled thread is spinning; in a scheduler-based implementation, it might be a reference to a semaphore on which the thread is suspended.

Compared to a traditional method that returns an error code, forcing the caller to retry the operation in a loop, dual data structures offer two important advantages: First, the code of the structure itself obtains explicit control over the order in which stalled methods will complete when preconditions are satisfied (it might, for example, give priority to the operation whose request was the first to linearize). Second, requests can (and, in the original formulation, must) be designed in such a way that stalled threads impose no burden

^{*}This work was supported in part by NSF grants CCF-0963759, CCF-1116055, CNS-1116109, CNS-1319417, and CCF-1337224, and by support from the IBM Canada Centres for Advanced Study.

on active threads—in particular, that they induce no memory contention. Scherer et al. [9] report that dual versions of the java.util.concurrent SynchronousQueue class improved the performance of task dispatch by as much as an order of magnitude.

The Java dual structures were based on the well-known M&S queue [6] and (for the "unfair" non-FIFO version) Treiber stack [11]. Since their original development, significantly faster concurrent queues have been devised. Notable among these is the linked concurrent ring queue (LCRQ) of Morrison and Afek [7]. While the linked-list backbone of this queue is borrowed from the M&S queue, each list node is not an individual element but rather a clever, fixed-length buffer dubbed a concurrent ring queue (CRQ). Most operations on an LCRQ are satisfied by an individual ring queue, and are extremely fast. The secret to this speed is the observation that when multiple threads contend with compare-and-swap (CAS), only one thread will typically succeed, while the others must retry. By contrast, when multiple threads contend with a fetch-and-increment (FAI) instruction, the hardware can (and indeed, does, on an x86 machine) arrange for all threads to succeed, in linear time [2]. By arbitrating among threads mainly with FAI, the CRQ—and by extension the LCRQ—achieves a huge reduction in memory contention.

Unfortunately, like most nonblocking queues, the LCRQ "totalizes" dequeue by returning an error code when the queue is empty. Threads that call dequeue in a loop, waiting for it to succeed, reintroduce contention, and their requests, once data is finally available, may be satisfied in an arbitrary (i.e., unfair) order. In this paper, we describe two dual versions of the LCRQ. In one version, all elements in a given CRQ are guaranteed to have the same "polarity"—they will all be data or all be requests ("antidata"). In the other version, a given CRQ may contain elements of both polarities. In effect, these algorithms combine the fairness of Scherer et al.'s M&S-based dualqueues with the performance of the LCRQ. Within a single multicore processor, throughput scales with the number of cores (synchronization is not the bottleneck). Once threads are spread across processors, throughput remains $4-6 \times$ higher than that of the M&S-based structure.

We review the operation of Morrison and Afek's LCRQ in Section 2. We introduce performance-oriented (but potentially blocking) versions of our new queues in Sections 3 and 4, and lock-free variants in Section 5. Preliminary performance results appear in Section 6. Finally, in Section 7, we summarize our findings and make suggestions for future work.

1.1 Related Work

In addition to the original dual queue and dual stack of Scherer and Scott [10], extant nonblocking dual data structures include the java.util.concurrent Exchanger of Scherer et al. [8] and a variety of *synchronous queues*, in which enqueuers and dequeuers both wait for a matching partner. Synchronous queue examples include the flat combining version of Hendler et al. [4] and the elimination-diffraction trees of Afek et al. [1]. The authors of the former report it to be faster than the latter under most circumstances.

Given the symmetry between enqueuers and dequeuers, the size of a synchronous queue is bounded by the number of threads, and the flat combining synchronous queue in particular is optimized to exploit this symmetry for throughput (rather than fairness). For purposes of comparison, our results in Section 6 consider an asymmetric dual queue based on the general paradigm of flat combining [3].

1.2 Notation and Terminology

Dualism "Dual" data structures take their name from the ability of the structure to hold either data or antidata. In a queue, where any datum can be used to satisfy any request, any quiescent state will always

find the structure empty, populated with data, or populated with antidata—a mix can only occur when the structure is in transition and some operation has yet to complete (i.e., to return or wait for data).

Dualism implies that a thread calling the public enqueue method may either enqueue data or dequeue antidata "under the hood." Likewise, a thread calling the public dequeue method may either dequeue data or enqueue antidata. When discussing dual algorithms, we will thus refer to the *polarity* of both threads and the structure, with a *positive* polarity referring to data, and a *negative* polarity referring to antidata. Thus, a thread calling the public enqueue method attains a positive polarity; it will either enqueue its data into a positive queue or dequeue antidata from a negative queue. Conversely, a thread calling the public dequeue method attains a negative polarity; it will either dequeue antidata into a negative queue. The only asymmetry—an important one—is that only negative threads will ever wait: calls to the public enqueue are always total.

Atomic Operations and Memory Model We prototyped out algorithms in C++ using the g++ compiler and C++11 atomic operations. Our code assumes the availability of (hardware-supported) compare-andswap (CAS), though load-linked/store-conditional would also suffice. To resolve the ABA problem, we assume that we can store pointers in half the CAS width, either by forcing a smaller addressing mode or by using a double-wide CAS. We also assume the availability of a hardware fetch-and-increment (FAI) instruction that always succeeds.

Our pseudocode, as written, assumes sequential consistency for simplicity. For brevity, we exclude the code for garbage collection. Our C++ prototype uses store-load fences where necessary for correctness, and delays storage reclamation using hazard pointers [5]. Complete pseudocode can be found in an appendix; full source code will be made available prior to publication of this paper.

2 LCRQ Overview

We here provide a brief overview of the CRQ and LCRQ algorithms from which our single and multi polarity dual ring queues are derived. For a more complete treatment of the original algorithms, readers may wish to consult the paper of Morrison and Afek [7].

The LCRQ is a major enhancement of the M&S linked-list queue [6]. Instead of an individual data element, each of its list nodes comprises a fixed-size FIFO buffer called a Concurrent Ring Queue (CRQ). To ensure forward progress and permit unbounded growth, the CRQ provides "tantrum" semantics: at any point it can "throw a tantrum," closing the buffer to any further enqueues. Tantrums can occur if, for instance, the circular buffer is full or if an enqueuer repeatedly loses a race with another thread, and wishes to avoid starvation. The linked list of the LCRQ handles the tantrum cases by appending additional CRQs as needed, allowing the queue to grow without bound.

2.1 CRQ Algorithm

The CRQ (Figure 1) consists of a circular array of R elements. The array is indexed by two counters, head and tail, whose remainders modulo R are used to index into the array. Each element of the array, called a Slot, contains a data value (val) and the index (idx) of this data. When empty, the slot's val member is set to null. In all cases, we maintain the invariant $\forall i ring[i].idx \equiv i \mod R$. The closed bit on the tail counter is used to throw a tantrum and inhibit further enqueues.

```
1 tuple Slot{
     bool safe; // 1 bit
2
     int idx; // 31 bits
3
     Object val; // 32 bits (a pointer or int)
4
     // padded to cache line size
5
  };
6
  class CRO { // fields are on distinct cache lines
7
     int head; // 32 bits
8
      <bool closed, int idx> tail; // 1 bit, 31 bits
9
10
      CRQ* next;
      Slot ring[R]; // initialize ring[i]=<1,i,NULL>
11
12 };
```

Figure 1: CRQ data types

2.1.1 Ideal Operation

Ideally, an enqueue operation simply:

- 1. performs a FAI on the tail counter to retrieve an index;
- 2. performs a mod operation on the index to identify a slot in the buffer (ring);
- 3. uses compare-and-swap (CAS) to insert the new data value into the chosen slot.

Conversely, the ideal dequeue operation:

- 1. performs a FAI on the head counter to retrieve an index;
- 2. performs a mod operation on the index to identify a slot;
- 3. retrieves the current value in the slot and uses CAS to switch it to null.

Enqueue and dequeue operations that use the same index are said to *correspond*; each dequeue must retrieve the data stored by its corresponding enqueue.

2.1.2 Enqueue Exceptions to Ideal Operation

While CRQ operations tend to perform ideally most of the time, there are two cases in which an enqueue cannot do so:

- **Case 1e** There is already data in the slot. Since the buffer is circular, this may be data that was stored with a smaller index and has yet to be dequeued, indicating we have wrapped all the way around the buffer.
- **Case 2e** Evidence suggests (see below) that the corresponding dequeue operation may already have run, implying that any data we enqueue would never be dequeued. In this case we cannot use the slot, even if it is empty.

In either of these cases, the enqueuer skips the index, and counts on the dequeuer to recover.

2.1.3 Dequeue Exceptions to Ideal Operation

There are also two cases in which a dequeue cannot perform ideally:

- **Case 1d** The corresponding enqueue has not yet run. In this case the dequeue operation must leave some signal for its corresponding enqueue to prevent it from completing. When the enqueue operation reaches this index, it will be in Case 2e.
- **Case 2d** The corresponding enqueue already ran, but skipped this index due to either Case 1e or Case 2e (the latter may occur because of Case 1d at some previous index that mapped to the same slot).

The exception cases for dequeue are identified by finding either the wrong index in a slot or a null value; in both cases we need to leave a signal for the corresponding enqueue:

- If the slot is empty, we increase its index (idx) to the dequeuer's index plus R.
- Alternatively, if the slot holds data, we clear the slot's safe bit.

These signals constitute the evidence seen in Case 2e: an enqueuer must skip any slot that has an index larger than its own or that is not marked as safe. Note that an erroneous signal (sent when an enqueuer has already skipped a slot) does not compromise correctness: if the slot is empty, the dequeuer's index plus R will be the right index for the next possible enqueuer; if the slot is full, a cleared safe bit will be ignored by any delayed but logically earlier dequeuer. In the worst case, an unsafe slot may become unusable for an indefinite period of time (more on this below).

2.1.4 Final Notes on the CRQ

The CRQ algorithm also provides code for several additional cases:

- Queue may be full: An enqueue must fail when the CRQ is full. This case can be detected by observing that head tail > R. In this case we throw a tantrum and close the queue.
- **Enqueues are otherwise unable to complete:** If slots have become unsafe, or if an enqueue chases a series of dequeues in lock-step, the enqueue may fail to make progress even when the queue is not full. In this case the enqueuer can close the CRQ arbitrarily, forcing execution to continue to the next one in the larger LCRQ list.
- Queue is empty: This case can be detected by observing that head \geq tail. Prior to returning and letting the caller retry, the we check to see whether head has moved a long way ahead of tail. If so, the next enqueue operation would end up performing a very large number of FAI operations to bring tail forward to match. A special fixState() routine uses CAS to perform the catch-up in a single step.
- **Slot can be made safe:** Once a slot has been made unsafe, it generally remains unsafe, forcing it to be skipped by future enqueues. However, if head is less than the current enqueuer's index, that enqueuer knows that its corresponding dequeuer has not completed, and, if the slot is empty, it can enqueue into the unsafe slot, transitioning it to safe in the process.

```
class SPDO {
13
      CRQ* head, tail;
14
15
  };
16
  class SP_CRQ : CRQ {
      bool sealed;
17
      bool polarity;
18
      bool seal();
19
  };
20
```



2.2 LCRQ Algorithm

The LCRQ is a nonblocking FIFO linked list of CRQs. Enqueuing into the LCRQ is equivalent to enqueuing into the tail CRQ of the linked list, and dequeuing from the LCRQ is equivalent to dequeuing from the head CRQ. Beyond these simple behaviors, additional checks detect when to add new CRQs to the tail of the LCRQ and when to delete CRQs from the head. As both of our dual queues significantly rework this section of the original algorithm, we omit the details here.

3 Single Polarity Dual Ring Queue

In the original dual queue of Scherer and Scott [10] (hereinafter the "S&S dual queue"), the linked list that represents the queue always contains either all data or all antidata. In effect, queue elements represent the operations (enqueues [data] or dequeues [antidata]) of which there is currently an excess in the history of the structure.

By contrast, slots in a ring queue algorithm are pre-allocated, and acquire their polarity from the operation (enqueue or dequeue) that encounters them first. A ring-queue–based dual queue may thus contain elements of both polarities. Suppose, for example, that an enqueue operation acquires an index corresponding to the last remaining (most recently enqueued) antidata in the queue. It can complete and return despite the fact that some of its predecessor enqueues, with smaller indices, are running slowly and have yet to return. A newly arriving enqueue must then insert data despite the fact that not-yet-fully-retrieved antidata still sits in other slots.

In our single polarity dual ring queue (SPDQ), each ring in the list has a single polarity—it can hold only data or only antidata. When the history of the queue moves from an excess of enqueues to an excess of dequeues, or vice versa, a new CRQ must be inserted in the list. This strategy has the advantage of requiring only modest changes to the the underlying CRQ. Its disadvantage is that performance may be poor when the queue is near empty and "flips" frequently from one polarity to the other.

3.1 Overview

To ensure correct operation, we maintain the invariant that all non-closed rings always have the same polarity. Specifically, we ensure that the queue as a whole is always in one of three valid states:

Uniform: All rings have the same polarity.

Twisted: All rings except the head have the same polarity, and the head is both empty and closed (sealed).

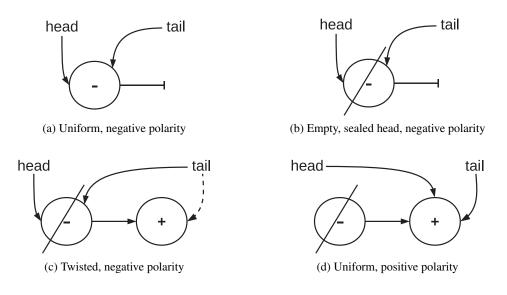
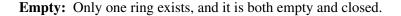


Figure 3: Flipping the polarity of the SPDQ



Unless an operation discovers otherwise, it assumes the queue is in the uniform state. Upon beginning an operation, a thread will check the polarity of the head ring, and from there extrapolate the polarity of the queue. If it subsequently discovers that the queue is twisted, it attempts to remove the head and retries. If it discovers that the queue is empty, it creates a new ring, enqueues itself in that ring, and appends it to the list.

Since a public enqueue operation may end up dequeuing antidata internally, and a public dequeue method may end up enqueuing data, depending on the internal state of the queue, we combine these into a single "denqueue" operation, which handles both.

3.2 Modifications to the CRQ

Our SP_CRQ variant of the CRQ class incorporates three changes. The first is trivial: we add a boolean variable polarity that indicates the type of the ring.

Our second change ensures, when data "mixes" with existing antidata, that the waiting dequeuer (negative thread) is alerted ("satisfied"), and can return. This requires that the positive thread pass its data to its counterpart using the pointer found in the queue. This pointer dereference occurs within the code of the SP_CRQ.

Our third change adds a seal method and a boolean field sealed. The method attempts to atomically close the SP_CRQ if it is empty. Once seal succeeds, the SP_CRQ is closed, preventing additional enqueues, and the SP_CRQ is empty, allowing it to be removed from the linked list. Once the sealed method returns true, the ring may safely be removed from the queue. Our implementation of seal is based on the fixState method in the original CRQ.

3.3 Internal Enqueue

Once a thread has determined the polarity of the overall queue, it attempts the appropriate operation on the correct ring (either the head or tail).

```
Object SPDO:dequeue() {
21
      waiter* w = new waiter();
22
      // waiter contains slot to place satisfying data
23
24
      return denqueue (w, ANTIDATA);
25
  }
   void SPDQ:enqueue(Object val) {
26
      return dengueue (val, DATA);
27
  }
28
   Object SPDQ:denqueue(Object val, bool polarity) {
29
30
      SP CRO* h:
31
      while (true) {
         h = head; // read polarity of queue
32
         if (h->polarity == polarity) {
33
             v = internal_enqueue(h, val, polarity);
34
             if (v == OK) return OK;
35
         }
36
         else {
37
             v = internal_dequeue(val, polarity);
38
            if (v != TOO_SLOW) return v;
39
         }
40
         // if internal operation failed,
41
          // head has changed, so retry
42
43
      }
44
   }
```

Figure 4: SPDQ denqueue

In the internal enqueue operation (Fig. 5), we first read tail and verify both that it is indeed the tail of the list [6] and that the queue is not twisted. If one of these conditions does not hold, we correct it by moving tail or head accordingly. We then attempt to enqueue ourselves into the tail ring. If we succeed, we are done, and either return or wait, depending on our polarity. If we fail, indicating that the tail ring is closed, we create a new ring, enqueue into it, and append it to the list.

3.4 Internal Dequeue

In the internal dequeue operation (Fig. 6), we again verify we have the correct head. If so, we dequeue from it. If we succeed, we are finished. If not, the head ring is empty and should be removed. If the next ring exists, we simply swing the head pointer and continue there. If head->next is null, then the head ring is also the tail, and the entire queue is empty. If we can seal the head, we may flip the queue's polarity (Fig. 3). We flip the queue by adding a new ring of our own polarity, enqueuing ourselves into it, attaching to the head ring, and swinging the tail and head pointers. Prior to the final CAS, the queue is twisted. That is, the head ring is both closed and empty, but the remainder of the queue is of a different polarity. Any subsequent enqueue or dequeue will fix this state prior to continuing.

3.5 Forward Progress

Public enqueue (positive) operations inherit lock-free progress from the LCRQ algorithm [7]. In the worst case, an enqueuer may chase an unbounded series of dequeuers around a ring buffer, arriving at each slot too late to deposit its datum. Eventually, however, it "loses patience," creates a new ring buffer containing

```
Object SPDQ:internal_enqueue(SP_CRQ* h, Object val, bool polarity) {
45
      SP_CRQ* t, next, newring;
46
      while (true) {
47
48
          t = tail;
          // verify tail is the actual tail
49
          if (t->next != NULL) {
50
             next = t \rightarrow next;
51
             (void) CAS(&this->tail, t, next);
52
             continue;
53
54
          }
55
          // verify correct polarity (detect twisting)
          if (t->polarity != polarity) {
56
             (void) CAS(&this->head, h, h->next);
57
             return TWISTED;
58
          }
59
          // attempt enqueue on tail
60
          if (t->enqueue(val) == OK) {
61
             if (polarity == ANTIDATA) return spin((waiter*)val);
62
             else return OK;
63
          }
64
          // else, the tail is closed
65
         newring = new SP_CRQ(polarity);
66
         newring->enqueue(val);
67
68
          // append ring
69
          if (CAS(&t->next,NULL,newring)) {
70
             (void) CAS (&this->tail, t, newring);
71
             if (polarity == ANTIDATA) return spin((waiter*)val);
72
             else return OK;
73
74
          }
75
      }
   }
76
```

Figure 5: SPDQ internal_enqueue

its datum, closes the current ring, and appends the new ring to the list. As in the M&S queue [6], the append can fail only if some other thread has appended a ring of its own, and the system will have made progress.

Because they may wait for data, public dequeue (negative) operations are more subtle. Scherer and Scott [10] model partial operations on dual data structures in terms of a potentially unbounded sequence of nonblocking operations. The first linearizes the request for data of the calling thread, T. The last operation (the "successful follow-up") linearizes T's receipt of that data. In between, unsuccessful follow-up operations perform only local memory accesses, inducing no load on other threads. Finally, the total method (in our case, an enqueue) that satisfies T's pending request must ensure that no successful follow-up operation by another waiting thread can linearize in-between it (the satisfying operation) and T's successful follow-up.

This final requirement is where the SPDQ as presented so far runs into trouble. A positive thread that encounters a negative queue must perform two key operations: remove the antidata from the queue and alert the waiting thread. In the S&S dual queue, it alerts the waiting thread first, by "mixing" its data into the antidata node. After this, *any* thread can remove the mixed node from the queue.

In the SPDQ as presented so far, an antidata slot is effectively removed from consideration by other

```
Object SPDQ:internal_dequeue(Object val, bool polarity) {
77
       SP_CRQ* h, next, newring;
78
       while (true) {
79
80
          h = this->head;
          // verify queue polarity didn't change
81
          if (h->polarity == polarity) return TOO_SLOW;
82
83
          // dequeue from head
84
          v = h->dequeue(val);
85
86
          if (v != EMPTY) return v;
87
          // seal empty SP_CRQ so we can remove it
88
          else if (!h->seal()) continue;
89
90
          // at this point head SP_CRQ is sealed
91
92
93
          // swing the head
          if (h->next != NULL) {
94
              (void) CAS(&this->head, h, h->next);
95
          }
96
          // or add a new tail and swing head to it
97
98
          else {
             newring = new SP_CRQ*(polarity);
99
100
             newring->enqueue(val);
             // append our new ring to list
101
             // which will cause twisting
102
             if (CAS(&h->next, NULL, newring)) {
103
                 (void) CAS(&this->tail, h, newring);
104
                 // swing head to fix twisting
105
                 (void) CAS(&this->head, h, h->next);
106
                 if (polarity==ANTIDATA) return ((waiter*)val)->spin();
107
                else return v;
108
             }
109
          }
110
       }
111
112
    }
```

Figure 6: SPDQ internal_dequeue

threads the moment the corresponding enqueuer performs its FAI. Mixing happens afterward, leaving a window in which the enqueuer, if it stalls, can leave the dequeuer waiting indefinitely. In practice, such occurrences can be expected to be extremely rare, and indeed the SPDQ performs quite well, achieving roughly 85% of the throughput of the original LCRQ while guaranteeing FIFO service to pending requests (Sec. 6). In Section 5 we will describe a modification to the SPDQ that closes the preemption window, providing true lock-free behavior (in the dual data structure sense) at essentially no additional performance cost.

4 Multi Polarity Dual Ring Queue

In contrast to the SPDQ, the multi polarity dual ring queue (MPDQ) incorporates the flipping functionality at the ring buffer level, and leaves the linked list structure of the LCRQ mostly unchanged. The MPDQ

```
tuple MP Slot {
113
      bool safe; // 1 bit
114
      bool polarity; // 1 bit
115
116
       int idx; // 30 bits
       int val; // 32 bits ( int or pointer )
117
       // padded to cache line size
118
119
   };
   class MP_CRQ { // fields are on distinct cache lines
120
       <bool closing, int idx> data_idx; // 1, 31 bits
121
122
       <bool closing, int idx> antidata_idx; // 1, 31 bits
       <bool closed, int idx> closed_info; // 1, 31 bits
123
124
      MP_CRQ* next;
      MP_Slot ring[R]; // initialize ring[i]=<1, i, NULL>
125
126
   };
   class MPDQ { // fields are on distinct cache lines
127
      MP_CRQ* data_ptr;
128
      MP_CRQ* antidata_ptr;
129
130
  };
```

Figure 7: MPDQ data types

takes advantage of the pre-allocated nature of ring slots, discussed at the beginning of Section 3. For a dual structure, it does not matter whether data or antidata is first placed in a slot; either can "mix" with the other.

4.1 Overview

In their original presentation of the CRQ [7], Morrison and Afek began by describing a hypothetical queue based on an infinite array. Similar intuition applies to the MPDQ. Since we are matching positive with negative operations, each thread, on arriving at a slot, must check if its partner has already arrived. If so, it mixes its data (antidata) with the antidata (data) of the corresponding operation. If not, it leaves its information in the slot (a negative thread also waits).

To maintain the illusion of an infinite array, we must keep track of both data and antidata indices. These indices, as in the LCRQ, have two components:

- 1. which ring in the linked list to use
- 2. which ring slot to use

In contrast to the LCRQ case, we do not care which kind of operations are currently ahead of the other only that a newly arriving operation can identify the correct ring and index to use. To accommodate these changes, we rename the indices and pointers (Fig. 7). We also add a bit to each slot to identify its polarity.

Figure 8 illustrates how data_idx and antidata_idx move past one another within the MP_CRQ. The biggest challenge in the new design is the need to stop both indices at a common slot when closing a ring; we discuss this challenge in Section 4.3.

4.2 MP_CRQ denqueue()

As the MPDQ is more symmetric than the SPDQ, we can combine all ring operations into a single denqueue method. Each thread, after choosing the ring on which to operate, obtains a slot from its respective index. It then attempts to dequeue its counterpart or, failing that, to enqueue itself.

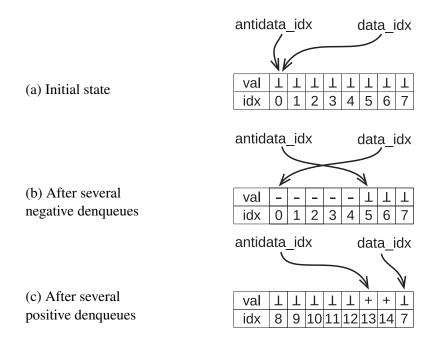


Figure 8: Flipping the polarity of the MP_CRQ

Note that at no point will the MP_CRQ ever return EMPTY, as any thread that believes the queue is empty would progress to the next slot and enqueue itself. For similar reasons, the fixState method of the original CRQ goes away, since one index passing another is considered normal operation.

4.2.1 Ideal Operation

Ideally, a denqueue operation:

- 1. performs a FAI on the data_idx or antidata_idx of the chosen ring, to obtain an index;
- 2. executes a mod operation on the index to identify a slot in the buffer (ring);
- 3. if arriving first, uses CAS to insert the new datum or antidatum into the array. If a negative thread, it waits for its corresponding operation;
- 4. if arriving second, retrieves the current value in the slot and uses CAS to switch it to null. If a positive thread, it satisfies the waiting negative thread.

4.2.2 MPDQ Exceptions to Ideal Operation

Like the LCRQ, the MPDQ tends to perform ideally most of the time. When it cannot do so, one of the following must have occurred:

Slot is occupied There is already data is the slot, but it is not from the corresponding thread. In this case, wrap-around has occurred. We handle it as in the LCRQ, by clearing the safe bit. Note that since both positive and negative threads attempt to enqueue, whichever sets the bit will successfully signal its counterpart.

- **Slot is unsafe** In this case, our counterpart has possibly already arrived but was unable to use the slot, and cleared the safe bit. If we were to enqueue here, our counterpart might never receive it, so we simply skip the slot. In principle, if we verified that our counterpart has yet to begin, we could make the slot safe again, as in the LCRQ. Results of our testing suggest that this optimization is generally not worth the additional cache line miss to check the opposite polarity index. We therefore give up on unsafe slots permanently, falling back on the ability to add additional rings to the backbone list.
- **Ring is full** This condition can be detected by observing that $|data_idx antidat_idx| \ge R$. As in the LCRQ, we close the ring.
- Livelock In a situation analogous to pathological cases in the LCRQ and SPDQ (as discussed in Section 3.5), it is possible in principle for the ring to be full or nearly full of non-null slots, each of which is pending mixing by some preempted thread. In this case, an active thread attempting to make progress may repeatedly mark slots unsafe. To preclude this possibility, each thread keeps a starvation_counter. If it fails to make progress after a set number of iterations, it closes the queue and moves on.
- **Counter overflow** On a 32-bit machine, we can allocate only 30 bits to each index. This is a small enough number to make overflow a practical concern. Our implementation notices when the index nears its maximum, and closes the queue. Similar checks, not shown in the pseudocode, are used in all the tested algorithms.

4.3 Closing the MP_CRQ

As both indices in the MP_CRQ are used for enqueuing, they both must be closed simultaneously. Otherwise a thread that switches from dequeuing data to enqueuing antidata (or vice versa) might find itself in the wrong ring buffer. Our closing mechanism takes advantage of the observation that the actual index at which the queue is closed does not matter, so long as it is the same for both. Thus, we change the meaning of the spare bit for both the data_idx and antidata_idx from closed to closing. The new interpretation implies that the queue is *possibly* closed or *in the process of* closing. If a thread observes that the queue is closed by the closed_info tuple within the MP_CRQ (Fig. 7). The closed bit of that tuple indicates whether the queue is *actually* closed; idx indicates the index at which it closed.

To close the queue (Fig. 9), a thread first sets the closing bit on either data_idx or antidata_idx. It then calls discovered_closing, as does any thread that discovers a closing bit that has already been set. This method verifies that both indices are closing. Then, the method uses CAS to put the maximum of the two indices into closed_info and set its own closed bit. Some thread's CAS must succeed, at which point the queue is closed. Any thread with a larger index than that stored in closed_info must have been warned that its index may not be valid, and will not enqueue. Finally, some threads that find the queue to be closing may, in fact, still be able to enqueue as their indices are below that stored in closed_info. They return to their operations and continue.

4.4 MPDQ List

At the backbone level, the MPDQ must maintain pointers to the appropriate rings for both data and antidata. If any operation receives a closed signal from a ring, it knows it must move along to the next one. If no next ring exists, it creates one and append it to the list, in the style of the M&S queue. It first updates the

```
int MP_CRQ:discovered_closing(bool polarity) {
131
       <bool closing, int idx> d_idx;
132
       <bool closing, int idx> a_idx;
133
134
       // check if already closed
135
       if (closedInfo.closed==1)
136
          return closedInfo.idx;
137
138
139
       // set closing
140
       antidata_idx.set_closing(1);
141
       data_idx.set_closing(1);
142
       // next read both indices and try to close queue
143
       d idx = data_idx;
144
       a_idx = antidata_idx;
145
       int closed_idx = max(d_idx.idx, a_idx.idx);
146
       (void) CAS(&closedInfo, <0,0>, <1,closed_idx>);
147
       return closedInfo.idx;
148
149
  }
```

Figure 9: MPDQ closing

next pointer of the previous final ring, and then then swings the main data_ptr and/or antidata_ptr as appropriate.

4.5 Forward Progress

Like the SPDQ, the MPDQ as presented suffers from a "preemption window" in which a positive thread obtains an index, identifies its corresponding negative thread, but then stalls (e.g., due to preemption), leaving the negative thread inappropriately blocked and in a situation where no other thread can help it. The following section addresses this concern.

5 Lock freedom

The SPDQ and MPDQ, as presented so far, are eminently usable: they are significantly faster than the S&S dual queue (rivaling the speed of the LCRQ), and provide fair, FIFO service to waiting threads. To make them fully nonblocking, however, we must ensure that once a positive thread has identified a slot already in use by its corresponding thread, the negative thread is able to continue after a bounded number of steps by non-blocked threads.

For both algorithms we can close the "preemption window" by treating FAI as a mere suggestion to positive threads. Before they enqueue, they must verify that all smaller indices have already been satisfied. For purposes of exposition, we refer to the minimally indexed unsatisfied slot as the algorithm's *wavefront*. The changes are smaller in the SPDQ case and (as we shall see in Sec. 6) have almost no impact on performance. The changes are larger in the MPDQ case, with a larger performance impact.

5.1 SPDQ wavefront

As can be observed in the original CRQ algorithm, only dequeue operations can change the value of a given slot's index. If all dequeue operations must wait until the previous slot's index is changed, two simplifications occur:

- 1. No slot can become unsafe, since no dequeue operation can loop all the way around the ring before another dequeuer has a chance to finish its operation.
- 2. There is always exactly one indexing *discontinuity*, where the difference between neighboring indices is greater than one.

The discontinuity in indices (noticeable in Figure 8), indicates that a slot is ready and can be used to strictly order dequeue operations for the SPDQ. Since the preemption window only occurs when a positive thread dequeues from a negative ring, we can limit code changes to this single case.

5.2 MPDQ wavefront

In contrast to the SPDQ, the preemption window can manifest itself in the MPDQ during a denqueue operation. Since all positive operations must complete in order, and must wait (for nonblocking progress) until waiting partners of previous positive operations have been notified, enqueues also need to be considered when modifying the algorithm. With mixed ring polarities, a slot is ready either because it follows a discontinuity (the previous slot has been dequeued), or because the previous slot does not contain null (i.e., it has been enqueued).

Before a thread can complete an operation on an index (including returning the CLOSED signal), the index must be at the wavefront. If it is not, the thread, after waiting for a timeout, scans backward along the ring looking for the wavefront. Once the thread finds the wavefront, it attempts to operate on this slot, on the assumption that the thread to which the slot "belongs" is neglecting to do so. Any thread that finds its current slot already completed (by a successor that lost patience) must then continue forward. Since at any point, the number of active threads is equal to the difference from the wavefront to the head, all threads will eventually succeed.

6 Results

We evaluated our algorithms on a machine running Fedora Core 19 Linux on two six-core, two-way hyperthreaded Intel Xeon E5-2430 processors at 2.20GHz (i.e., with up to 24 hardware threads). Each core has private L1 and L2 caches; the last-level cache (15 MB) is shared by all cores of a given processor. Tests were performed while we were the sole users of the machine. Threads were pinned to cores for all tests. As we increased the number of threads, we used all cores on a given processor first, and then all hyperthreads on that processor, before moving to the second processor. Code was written in C++ and compiled using g++ 4.8.2 at the -O3 optimization level.

6.1 Microbenchmark

Our goal in exercising these dual queues was to have as random access as possible to the queue without letting the system go into deadlock when all threads dequeue at once on an empty queue. To achieve this goal we developed a *hot potato* test inspired by the children's game. One thread, at the start of the test,

enqueues a special value, called the *hot potato*. For the duration of the test, all threads randomly decide to enqueue or dequeue. However, if they ever dequeue the *hot potato*, they must wait a set amount of time (generally a microsecond), then enqueue it back into the queue. Using this mechanism, we randomize access by each thread and allow the queue to flip back and forth between data and antidata, but avoid the deadlock case. We run the test for a fixed period of time (several seconds) and report performance as throughput.

For every queue, we ran five tests and took the maximum run. No large deviations among tests were noted for any of the queues.

6.2 Tested Algorithms

Our tests cover eight different queue algorithms:

SPDQ, MPDQ: The algorithms of Sections 3 and 4, respectively.

SPDQ lock-free, MPDQ lock-free: The nonblocking variants described in Section 5.

S&S Dual Queue: The algorithm of Scherer & Scott [10].

- **M&S Queue, LCRQ:** The non-dual algorithms of Michael & Scott [6] and of Morrison & Afek [7], with an outer loop in which negative threads retry until they succeed in dequeuing data.
- **FC Dual:** A best-effort implementation of a flat-combining dualqueue, using the methodology of Hendler et al. [3].

The various ring queues all use a ring size of 2048 elements. In our flat combining queue, each thread, instead of actually performing its desired operation on the structure, instead registers a request for the operation in a preassigned slot of a queue-specific array. Threads waiting for their operations to complete periodically compete for a global spin lock. Any thread that acquires the lock becomes a *combiner*. It makes a full pass through the request array, pairing up positive and negative operations, and storing excess data in a list for the next combiner. Other threads that see their operations have completed simply return.

To obtain a sense of fundamental hardware limits, we also ran a test in which all threads contend on a FAI counter, performing updates as fast as they can.

6.3 Blocking Variants

As shown in Figure 10, our new algorithms have throughput significantly higher than any existing dual queue. Qualitatively, their scalability closely follows that of the LCRQ, across the full range of thread counts, while additionally providing fairness for dequeuing threads. The SPDQ is perhaps 20% slower than the LCRQ on average, presumably because of the overhead of "flipping." The MPDQ is about 5% *faster* than the LCRQ on average, presumably because it avoids the empty check and the contention caused by retries in dequeuing threads.

All three algorithms (LCRQ, SPDQ, MPDQ) peak at twelve threads, where there is maximum parallelism without incurring chip-crossing overheads. The raw FAI test similarly scales well within a single chip. After moving to the second chip, all algorithms become increasingly constrained by the bus speed.

Interestingly, under some conditions, the new dual queues may even outperform the single integer FAI test. However, depending on the state of the queue, the active threads may spread their FAI operations over as many as three different integers (head,tail, and the head or tail of the next ring), distributing the bottleneck.

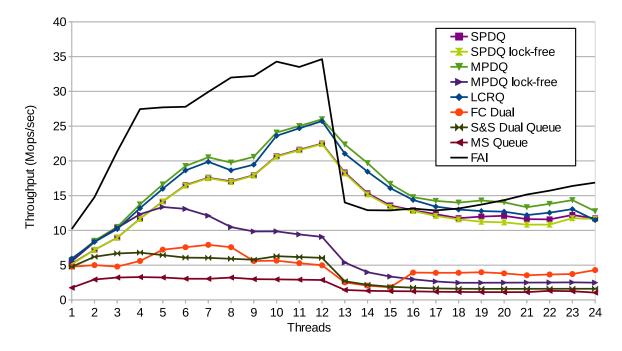


Figure 10: Performance on hot potato benchmark

Based on these tests, we recommend using the MPDQ in any application in which dequeuing threads need to wait for actual data.

6.4 Lock-free Variants

While the blocking versions of the SPDQ and MPDQ both outperform their lock-free variants, the performance hit is asymmetric. The lock-free SPDQ is almost imperceptibly slower than the blocking version. We expect this happens because the window closing code is only run rarely, when the queue's polarity is negative and many threads are waiting. While the window closing penalty per preemption incident is linear in the number of threads, the performance hit is isolated.

The MPDQ takes a drastic hit in order to close the window. Since we cannot isolate data from antidata within the MPDQ, every positive thread must "handshake," via flags in slots, with the previous positive thread, adding several cache misses to the critical path of the hot potato test.

6.4.1 Sensitivity of Results

We experimented with changes to a large number of timing parameters in the hot potato test. Several of these change the overall throughput, but none affects the relative performance of the tested algorithms. In general, larger ring sizes improve speed across the range of threads. Increasing the delay before re-enqueuing a hot potato slows everything down by causing queues to spend more time in a negative polarity.

7 Conclusion

In this paper, we have presented two fast algorithms that extend the LCRQ of Morrison and Afek [7] to provide fair, FIFO service to threads that are waiting to dequeue data. Our algorithms outperform existing dual queues by a factor of $4-6\times$ and scale much more aggressively. We hope that these algorithms will be considered for use in thread pools and other applications that depend on fast inter-thread communication.

In their basic form, our algorithms are "almost nonblocking." We also presented fully lock-free variants. We believe the basic versions should suffice in almost any "real world" application. The MPDQ algorithm in particular is substantially simpler than the original LCRQ, and even outperforms it by a little bit. If one is unwilling to accept the possibility that a dequeuing thread may wait longer than necessary if its corresponding enqueuer is preempted at just the wrong point in time, the lock-free version of the SPDQ still provides dramatically better performance than the S&S dual queue.

References

- Y. Afek, G. Korland, M. Natanzon, and N. Shavit. Scalable producer-consumer pools based on elimination-diffraction trees. In *Proc. of the 16th Intl. Euro-Par Conf. on Parallel Processing*, pages 151–162, Ischia, Italy, Aug.–Sep. 2010.
- [2] E. Freudenthal and A. Gottlieb. Process coordination with fetch-and-increment. In Proc. of the 4th Intl. Conf. on Architectural Support for Programming Languages and Operating Systems (ASPLOS), pages 260–268, Santa Clara, CA, Apr. 1991.
- [3] D. Hendler, I. Incze, N. Shavit, and M. Tzafrir. Flat combining and the synchronization-parallelism tradeoff. In *Proc. of the 22nd ACM Symp. on Parallelism in Algorithms and Architectures (SPAA)*, pages 355–364, Santorini, Greece, June 2010.
- [4] D. Hendler, I. Incze, N. Shavit, and M. Tzafrir. Scalable flat-combining based synchronous queues. In Proc. of the 24th Intl. Conf. on Distributed Computing (DISC), pages 79–93, Sept. 2010.
- [5] M. M. Michael. Hazard pointers: Safe memory reclamation for lock-free objects. *IEEE Trans. on Parallel and Distributed Systems*, 15(8):491–504, Aug. 2004.
- [6] M. M. Michael and M. L. Scott. Simple, fast, and practical non-blocking and blocking concurrent queue algorithms. In *Proc. of the 15th ACM Symp. on Principles of Distributed Computing (PODC)*, pages 267–275, Philadelphia, PA, May 1996.
- [7] A. Morrison and Y. Afek. Fast concurrent queues for x86 processors. In *Proc. of the 18th ACM Symp.* on *Principles and Practice of Parallel Programming (PPoPP)*, pages 103–112, Shenzhen, China, Feb. 2013.
- [8] W. N. Scherer III, D. Lea, and M. L. Scott. A scalable elimination-based exchange channel. In Wkshp. on Synchronization and Concurrency in Object-Oriented Languages, San Diego, CA, Oct. 2005. In conjunction with OOPSLA '05.
- [9] W. N. Scherer III, D. Lea, and M. L. Scott. Scalable synchronous queues. *Communications of the ACM*, 52(5):100–108, May 2009.

- [10] W. N. Scherer III and M. L. Scott. Nonblocking concurrent data structures with condition synchronization. In *Proc. of the 18th Intl. Symp. on Distributed Computing (DISC)*, pages 174–187, Amsterdam, The Netherlands, Oct. 2004.
- [11] R. K. Treiber. Systems programming: Coping with parallelism. Technical Report RJ 5118, IBM Almaden Research Center, Apr. 1986.

A Pseudocode

This appendix contains pseudocode for all algorithms in the paper.

A.1 Original Linked Concurrent Ring Queue (LCRQ) [7]

```
tuple Slot {
150
151
      bool safe; // 1 bit
       int idx; // 31 bits
152
       Object val; // 32 bits ( int or pointer )
153
       // padded to cache line size
154
   };
155
   class CRQ { // fields are on distinct cache lines
156
       int head; // 32 bits
157
       <bool closed, int idx> tail; // 1, 31 bits
158
       CRQ* next;
159
       Slot ring[R]; // initialize ring[i]=<1, i, NULL>
160
161
   };
162
   class LCRQ {
       CRQ* head, tail;
163
164
   };
```

```
CRQ:enqueue(int arg) {
165
       int h, t;
166
       Slot* slot;
167
       bool closed;
168
169
       bool safe;
       Object val; // 32 bit int or pointer
170
       int idx;
171
       int starvation_counter = 0;
172
173
       while (true) {
174
          <closed, t> := FAI(&self.tail);
175
          if (closed) return CLOSED;
176
          slot = &ring[t mod R];
177
          <safe,idx,val> = *slot;
178
179
          // verify slot is empty
180
          if (val == NULL) {
181
182
              // verify allowed index
             if ((idx <= t) &&
183
              // verify safe or fixable unsafe
184
              (safe==1 || head<=t)
185
186
             δ.δ.
              // then attempt enqueue
187
             CAS(slot, <safe,idx,NULL>, <1,t,arg>)) {
188
                 return OK
189
190
              }
          }
191
          // enqueue on this index failed,
192
          // due to signal or occupied slot
193
          // check for full or starving
194
195
          h = head;
          starvation_counter++;
196
```

```
if (t-h >= R || starvation_counter>STARVATION) {
197
             TAS(&tail.closed); // atomically close CRQ
198
199
             return CLOSED;
200
          }
          // else we failed to enqueue and queue is not full
201
          // so we skip this index and try the next
202
       }
203
204
   }
```

```
CRQ:dequeue() {
205
       int h, t;
206
       Slot* slot;
207
       bool closed;
208
       bool safe;
209
       Object val;
210
211
       int idx;
212
       while (true) {
213
          h = FAI(\&head);
214
          slot = &ring[h%R];
215
          while (true) {
216
              <safe,idx,val> = *slot;
217
              // slot not empty
218
              if (val != NULL) {
219
                 // attempt ideal dequeue
220
                 if (idx == h) {
221
                    if (CAS(slot, <safe,h,val>, <safe,h+R,NULL>)) return val;
222
223
                 }
224
                 // failed to dequeue: signal unsafe
225
                 // to prevent corresponding enqueue
                 else if (CAS(slot, <safe, idx, val>, <0, idx, val>))
226
                    goto deq_fail;
227
              }
228
              // slot empty : failed to dequeue;
229
              // signal slot via index to prevent corresponding enqueue
230
              else if (CAS(slot, <safe,idx,NULL>, <safe,h+R,NULL>)) goto deq_fail;
231
          } // end of inner while loop
232
233
    deq_fail:
234
          // we failed to dequeue at this index, so check for empty
235
          <closed,t> = tail;
236
237
          if (t <= h+1) {
238
              fixState();
              return EMPTY;
239
          }
240
          // else we failed to dequeue at this index
241
          // and queue is not empty; try at next index
242
243
       } // end of outer while loop
244
245
    }
```

```
246 void CRQ:fixState() {
247 int h, t;
248
249 while (true) {
```

```
h = head; t = tail.idx;
250
           if (h \le t)
251
252
              // nothing to do as queue is consistent
253
              return;
           if (CAS(&tail, t, h)) // swing tail forward
254
              return;
255
       }
256
257
   }
```

```
LCRQ:enqueue(Object x) {
258
       CRQ* crq, newcrq;
259
260
       while (true) {
261
          crq = tail;
262
          // make sure tail is updated fully
263
264
          if (crq->next != NULL) {
265
              (void) CAS(&tail, crq, crq->next)
              continue;
266
267
          }
          // attempt enqueue
268
          if (crq->enqueue(x) != CLOSED) return OK;
269
270
          // if queue is closed, append new CRQ
271
          newcrq = new CRQ();
272
          newcrq->enqueue(x);
273
          if (CAS(&crq.next, NULL, newcrq)) {
274
              (void) CAS(&tail, crq, newcrq);
275
              return OK;
276
277
          }
278
       }
   }
279
```

```
LCRQ:dequeue() {
280
       CRQ* crq;
281
282
       Object v;
283
       while (true) {
284
          crq = head;
285
           v = crq->dequeue()
286
           if (v != EMPTY) return v;
287
          if (crq->next == NULL) return EMPTY;
288
289
           // swing head if the current head has remained empty
290
           // (and is thus closed)
291
           v = crq->dequeue();
292
           if (v != EMPTY) return v;
293
294
295
           (void) CAS(&head, crq, crq->next);
296
       }
297
    }
```

A.2 Single Polarity Dual Ring Queue (SPDQ)

```
class SPDQ{
298
        CRQ* head,tail;
299
       bool lock_free;
300
301
    };
    class SP_CRQ : CRQ {
302
       bool sealed;
303
       bool polarity;
304
305
    };
    class waiter() {
306
307
        int val;
308
        int spin() {
           while (val == NULL) {}
309
           return val;
310
        }
311
       bool satisfy(Object arg) {
312
           if (val != NULL) {
313
314
              val = arg;
               return true;
315
           }
316
           return false;
317
        }
318
319
    };
```

```
SPDQ:dequeue() {
320
321
       waiter* w = new waiter();
322
       return denqueue(w, ANTIDATA);
323
   }
    SPDQ:enqueue(Object val) {
324
       return denqueue(val, DATA);
325
326
    }
    SPDQ:denqueue(Object val, bool polarity) {
327
       SP_CRQ* h;
328
       while (true) {
329
          h = head; // read polarity of queue
330
          if (h->polarity == polarity) {
331
             v = internal_enqueue(h, val, polarity);
332
             if (v == OK) return OK;
333
          } else {
334
             v = internal_dequeue(val, polarity);
335
              if (v != TOO_SLOW) return v;
336
337
          }
          // if internal operation failed, head has changed, so retry
338
       }
339
   }
340
```

```
bool SP_CRQ:seal() {
341
       int h, t;
342
343
       while (true) {
344
345
          if (sealed) return true;
346
          h = head;
347
           t = tail;
348
           if (h<t) { // check if not empty
349
              return false; // if not, seal failed
350
```

```
351
           }
           // try to close while empty;
352
353
           // if an enqueue occurs, tail moves, and CAS fails
354
           if (CAS(&tail, t, <1, h>)) {
              // CAS succeeded, so CRQ is
355
              // closed and empty
356
              sealed = true;
357
358
              return true;
359
           }
360
       }
361
    }
```

```
Object SPDQ:internal_enqueue(SP_CRQ* h, Object val, bool polarity) {
362
       SP_CRQ* t, next, newring;
363
       while (true) {
364
          t = tail;
365
366
           // verify tail is the actual tail
          if (t->next != NULL) {
367
              next = t \rightarrow next;
368
              (void) CAS(&this->tail, t, next);
369
              continue;
370
371
          }
           // verify correct polarity (detect twisting)
372
          if (t->polarity != polarity) {
373
              (void) CAS(&this->head, h, h->next);
374
              return TWISTED;
375
          }
376
           // attempt enqueue on tail
377
          if (t->enqueue(val) == OK) {
378
379
              if (polarity == ANTIDATA) return spin((waiter*)val);
              else return OK;
380
381
          }
          // else, the tail is closed
382
          newring = new SP_CRQ(polarity);
383
          newring->enqueue(val);
384
385
          // append ring
386
          if (CAS(&t->next, NULL, newring)) {
387
              (void) CAS(&this->tail, t, newring);
388
              if (polarity == ANTIDATA) return spin((waiter*)val);
389
              else return OK;
390
391
           }
392
       }
393
    }
```

```
Object SPDQ:internal_dequeue(Object val, bool polarity) {
394
       SP_CRQ* h, next, newring;
395
396
       while (true) {
397
          h = this->head;
          // verify queue polarity didn't change
398
          if (h->polarity == polarity) return TOO_SLOW;
399
400
          // dequeue from head
401
          if (polarity == DATA && this->lock_free)
402
403
             v = h->dequeue_lock_free(val);
```

```
else
404
405
             v = h->dequeue(val);
406
          if (v != EMPTY) return v;
407
          // seal empty SP_CRQ so we can remove it
408
          else if (!h->seal()) continue;
409
410
          // at this point head SP_CRQ is sealed
411
412
413
          // swing the head
414
          if (h->next != NULL)
              (void) CAS(&this->head, h, h->next);
415
          // or add a new tail and swing head to it
416
          else {
417
             newring = new SP_CRQ*(polarity);
418
419
             newring->enqueue(val);
             // append our new ring to list, which will cause twisting
420
             if (CAS(&h->next, NULL, newring)) {
421
                 (void) CAS(&this->tail, h, newring);
422
                 // swing head to fix twisting
423
                 (void) CAS(&this->head, h, h->next);
424
                 if (polarity == ANTIDATA)
425
426
                    return ((waiter*)val)->spin();
427
                 else return v;
428
              }
429
          }
430
       }
431
   }
```

A.3 Lock-free SPDQ

```
Object SP_CRQ:dequeue_lock_free(bool polarity, Object arg) {
432
       <bool closed, int idx> h, t; // 1, 31 bits
433
       Slot* slot;
434
       bool closed;
435
       bool safe;
436
       int idx;
437
       Object val;
438
439
       h = FAI(\&head);
440
441
       bool paused = false;
442
443
444
       while (true) {
           slot = &this->ring[h.idx%R];
445
           <safe,idx,val> = *slot;
446
447
           // find the wave front
448
449
           // move up because we're behind the wavefront
450
           if (idx > h.idx) {
451
              h.idx++;
452
              continue;
453
           }
454
```

```
// we're too far ahead and have lapped
456
457
          if (idx < h.idx) {
458
              h.idx = h.idx-R;
              continue;
459
          }
460
461
          // now we know our index matches the slot
462
463
464
           // verify we are on the wave front
465
          if (h.idx!=0 && ring[(h.idx-1)%R].idx == h.idx-1) {
              // we aren't, so wait a second and check again
466
              if (!paused) {
467
                 usleep(1);
468
                 paused = true;
469
470
                 continue;
              }
471
              // we already timed out, so search backwards for the front
472
              else {
473
                 h.idx--;
474
                 continue;
475
              }
476
477
478
           // now we know we're at the wavefront, so dequeue
479
          // if slot is nonempty, dequeue
480
          if (val != NULL) {
481
              if (((waiter*)val)->satisfy(arg)) {
482
                 (void) CAS(&slot, <safe,h.idx,val>, <safe,h.idx+R,NULL>);
483
                 return OK;
484
              } else { // someone beat us to the wait structure
485
                 (void) CAS(&slot, <safe,h.idx,val>, <safe,h.idx+R,NULL>);
486
                 h.idx++; // behind wavefront; move up
487
                 continue;
488
              }
489
490
          } else {
491
              // if slot is empty, mark for counterpart
              if (CAS(&slot, <safe,h.idx,val>, <safe,h.idx+R,NULL>)) {
492
                 <closed, t> = tail;
493
                 if (t <= h+1) {
494
                    fixState();
495
                    return EMPTY;
496
                 } else {
497
                    h = FAI(\&head);
498
                    continue;
499
                 }
500
              }
501
          }
502
503
       }
504
    }
```

A.4 Mixed Polarity Dual Ring Queue (MPDQ)

```
505 tuple MP_Slot {
```

455

```
bool safe; // 1 bit
506
       bool polarity; // 1 bit
507
       int idx; // 30 bits
508
509
       int val; // 32 bits ( int or pointer )
       // padded to cache line size
510
511
   };
   class MP_CRQ { // fields are on distinct cache lines
512
       <bool closing, int idx> data_idx;// 1, 31 bits
513
       <bool closing, int idx> antidata_idx;// 1, 31 bits
514
515
       <bool closed, int idx> closed_info;// 1, 31 bits
516
       MP_CRQ* next;
517
       MP_Slot ring[R]; // initialize ring[i] = <1, i, NULL>
518
   };
   class MPDQ { // fields are on distinct cache lines
519
       MP_CRQ* data_ptr;
520
521
       MP_CRQ* antidata_ptr;
       bool lock_free;
522
523
   };
   Object MP_CRQ:denqueue(Object arg, bool polarity) {
524
       <bool closed, int idx> p; // 1, 31 bits
525
       <bool closed, int idx>* my_cntr;
526
       <bool closed, int idx>* their_cntr;
527
       MP_Slot* slot;
528
529
       bool closed;
530
       bool safe;
       int idx;
531
       int val;
532
       bool slot_polarity;
533
534
535
       int starvation_counter = 0;
       int closeIdx = 0;
536
537
       // determine which index to use
538
       if (polarity == DATA) {
539
          my_cntr = &data_idx;
540
          their_cntr = &antidata_idx;
541
542
       } else {
543
          my_cntr = &antidata_idx;
          their_cntr = &data_idx;
544
545
       }
546
       // do denqueue
547
       while (true) {
548
          <p.closing, p.index> = FAI(my_cntr);
549
          // check for closing
550
          if (p.closing == true) {
551
              closeIdx = discovered_closing(p.idx, polarity);
552
              if (closeIdx <= p.idx) return CLOSED;</pre>
553
          }
554
555
556
          slot = &ring[p.idx%R];
557
          while (true) {
558
             <safe, slot_polarity, idx, val> = *slot;
559
```

560

```
// if slot nonempty
561
              if (val != NULL) {
562
563
                 // try to dequeue opposite
564
                 if (idx==p.idx && slot_polarity!=polarity) {
                     if (CAS(&slot, <safe,p.idx,val,slot_polarity>,
565
                           <safe,p.idx+R,NULL,slot_polarity>)) {
566
                        if (polarity == ANTIDATA) return val;
567
                        else ((waiter*)val)->satisfy(arg);
568
569
                     } else continue;
570
                 }
                 // failed to dequeue:
571
572
                 // signal slot unsafe to prevent
                 // corresponding operation
573
                 else {
574
                    if (CAS(&slot, <safe,idx,val,slot_polarity>,
575
576
                           <0,idx,val,slot_polarity>)) {
                        break;
577
                     } else continue;
578
                 }
579
              }
580
              // if slot empty, try to enqueue self
581
582
              else {
583
                 if (safe==1 || their_cntr->idx<=p.idx) {</pre>
584
                     if (CAS(&slot, <safe,idx,NULL,slot_polarity>,
585
                           <1,idx,arg,polarity>)) {
                        return OK;
586
                     } else continue;
587
                 }
588
                 else break; // unsafe, try the next index
589
590
              }
          } // end inner while loop
591
592
          starvation_counter++;
593
594
          // if fail to make progress, close the ring
595
          if ((p.idx-their_cntr->idx >= R || starvation_counter > STARVATION)
596
597
                 && !p.closed) {
             mv ptr->close();
598
              closeIdx = discovered_closing(p.idx, polarity);
599
              if (closeIdx <= p.idx) return CLOSED;
600
601
          }
       } // end outer while loop
602
   }
603
```

```
Object MP_CRQ:denqueue(Object arg, bool polarity) {
604
       CRQ* m, next, newring;
605
       int v;
606
       CRQ** my_ptr;
607
608
       if (polarity == DATA) my_ptr = &data_ptr;
609
610
       else my_ptr = &antidata_ptr;
611
       while (true) {
612
          m = *my_ptr;
613
          // denqueue
614
          if (polarity==DATA && lock_free)
615
```

```
v = m->denqueue_lock_free(arg, polarity);
616
617
          else v = m->denqueue(arg, polarity);
618
619
          // successful denqueue
          if (v != CLOSED) {
620
             if (polarity==ANTIDATA && v==OK) return spin((waiter*)val);
621
             else if (polarity == DATA) return OK;
622
623
             else return v;
624
          }
625
626
          // my_ptr is closed, move to next
          if (m->next != NULL) (void) CAS(my_ptr, m, next);
627
          else {
628
             // if no next, add it
629
             newring = new MP_CRQ();
630
631
             v = newring->denqueue(arg);
             if (CAS(&m->next, NULL, newring)) {
632
                 (void) CAS(my_ptr, m, newring);
633
                 if (polarity == ANTIDATA) return spin((waiter*)val);
634
                 else return OK;
635
636
              }
637
          }
638
639
   }
```

```
int MP_CRQ:discovered_closing(bool polarity) {
640
       <bool closing, int idx> d_idx;
641
       <bool closing, int idx> a_idx;
642
643
644
       // check if already closed
       if (closedInfo.closed == 1) return closedInfo.idx;
645
646
       // set closing
647
       antidata_idx.set_closing(1);
648
       data_idx.set_closing(1);
649
650
       // next read both indices and try to close queue
651
       d_idx = data_idx;
652
       a_idx = antidata_idx;
653
       int closed_idx = max(d_idx.idx, a_idx.idx);
654
       (void) CAS(&closedInfo, <0,0>, <1,closed_idx>);
655
       return closedInfo.idx;
656
657
   }
```

A.5 Lock-free MPDQ

```
Object MP_CRQ:denqueue_lock_free(Object arg, bool polarity) {
658
       <bool closed, int idx> p; // 1, 31 bits
659
       <bool closed, int idx>* my_cntr;
660
661
       <bool closed, int idx>* their_cntr;
      MP_Slot* slot;
662
      bool closed;
663
      bool safe, safe_pr;
664
       int idx, idx_pr;
665
```

```
int val, val_pr;
666
667
       bool slot_polarity, slot_polarity_pr;
668
669
       MP_Slot* slot_prev; //slot : pointer to Slot
       int starvation_counter = 0;
670
       int closeIdx = 0;
671
       bool paused=false;
672
673
       // get heads
674
675
       my_cntr = &data_idx;
676
       their_cntr = &antidata_idx;
677
       p = FAI(my_cntr);
678
       while (true) {
679
          // check for closed
680
681
          if (p.closed==1 || data_idx.closed==1) {
             closeIdx = discovered_closing(p.idx, polarity);
682
             if (closeIdx <= p.idx) return CLOSED;
683
          }
684
          // if fail to make progress
685
          // close queue as nearing full to ensure the
686
          // closed index is represented by an actual slot
687
          if ((data_idx.idx-anti_data.idx >= (R-2*MAX_THREADS)
688
689
                 || starvation_counter > STARVATION)
                 && !p.closed) {
690
             data_idx.close();
691
             closeIdx = discovered_closing(data_idx.idx, polarity);
692
              if (closeIdx <= p.idx) return CLOSED;
693
694
          }
695
          slot = &ring[p.idx%R];
696
          <safe, slot_polarity, idx, val> = *slot;
697
          starvation_counter++;
698
699
          // find wavefront
700
701
          if (p.idx < idx) { // behind wavefront
702
             p.idx++;
703
             continue;
704
          }
          if (idx < p.idx) { // lapped ahead of wavefront
705
             p.idx = p.idx-R;
706
             continue;
707
          }
708
709
          // verify at wavefront
710
          slot_prev = ring[(p.idx-1)%R];
711
          <safe_pr,slot_polarity_pr,idx_pr,val_pr> = *slot_prev;
712
          if (p.idx != 0 && idx_pr == (idx-1) &&
713
714
                 ((slot_polarity_pr == ANTIDATA && val_pr != NULL)
715
                 || val_pr == NULL)) {
              // not ahead; wait and check again
716
             if (!paused) {
717
                 usleep(1);
718
                 paused = true;
719
720
                 continue;
              } else {
721
```

```
// already timed out; search backwards
722
                 p.idx--;
723
                 continue;
724
725
              }
          }
726
727
          // on the wavefront, can operate
728
729
          // if slot nonempty
730
          if (val != NULL) {
731
732
              // try to dequeue
              if (idx==p.idx && slot_polarity!=polarity) {
733
                 if (((waiter*)val)->satisfy(arg)) {
734
                     (void) CAS(&slot, <safe,p.idx,val>, <safe,p.idx+R,NULL>);
735
                    return OK;
736
                 } else { // someone beat us to the wait structure
737
                    (void) CAS(&slot, <safe,p.idx,val>, <safe,p.idx+R,NULL>);
738
739
                    p.idx++;
                    continue;
740
                 }
741
              }
742
              // if slot wrong polarity, we lost race to enqueue
743
744
              else if (slot_polarity == polarity) {
745
                 p.idx++;
                 continue;
746
747
              }
          }
748
749
          // if slot empty, try to enqueue self
750
          else {
751
              if (safe==1 || antidata_idx.idx<=p.idx) {</pre>
752
                 // enqueue
753
                 if (CAS(&slot, <safe,p.idx,val>, <1,p.idx,arg>)) return OK;
754
              }
755
              // else something got in my way -
756
757
              // either my counterpart or competition
758
          }
       }// end outer while loop
759
   }// end dequeue
760
```