CSC 252: Computer Organization Spring 2019: Lecture 24

Instructor: Yuhao Zhu

Department of Computer Science University of Rochester

Action Items:

Programming Assignment 6 is out

Announcement

- Programming Assignment 6 is out
 - Main assignment: 11:59pm, Thursday, May 2.

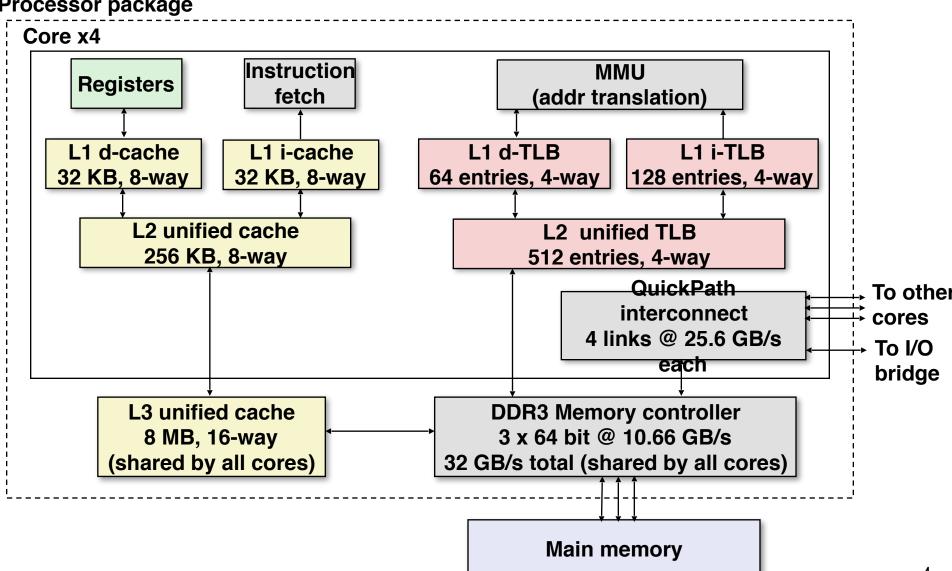
14	15	16	17	Today	19	20
21	22	23	24	25	26	27
28	29	30	May 1	Due	3	4

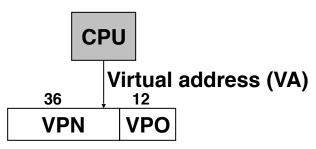
Today

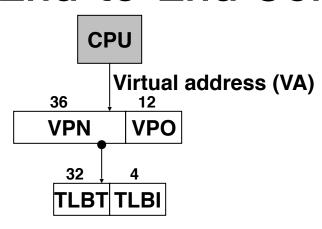
- Case study: Core i7/Linux memory system
- Memory mapping
- Dynamic memory allocation

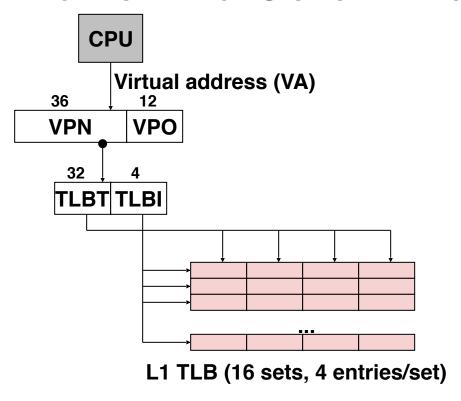
Intel Core i7 Memory System

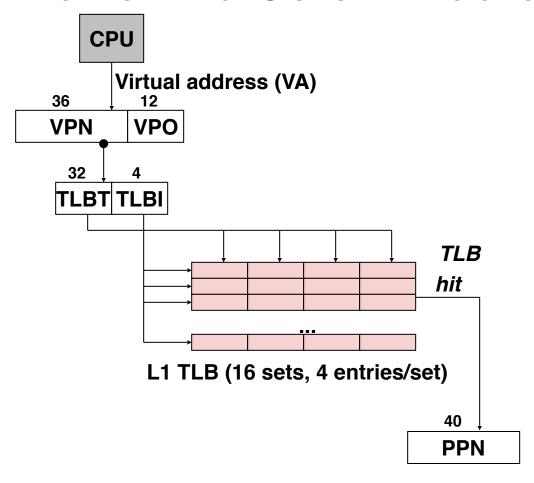
Processor package

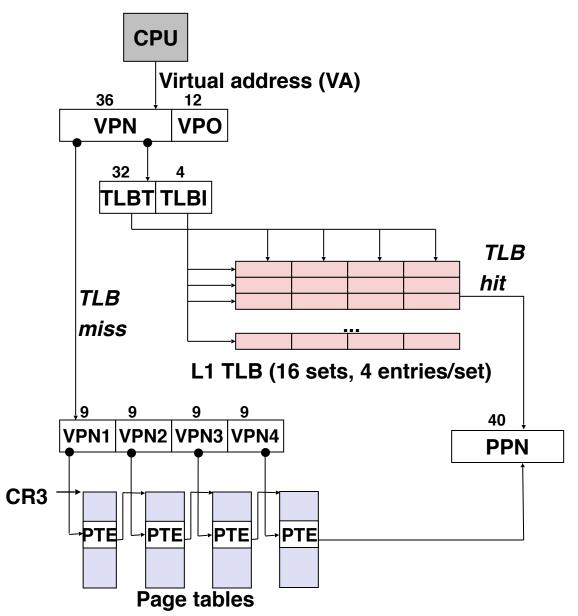


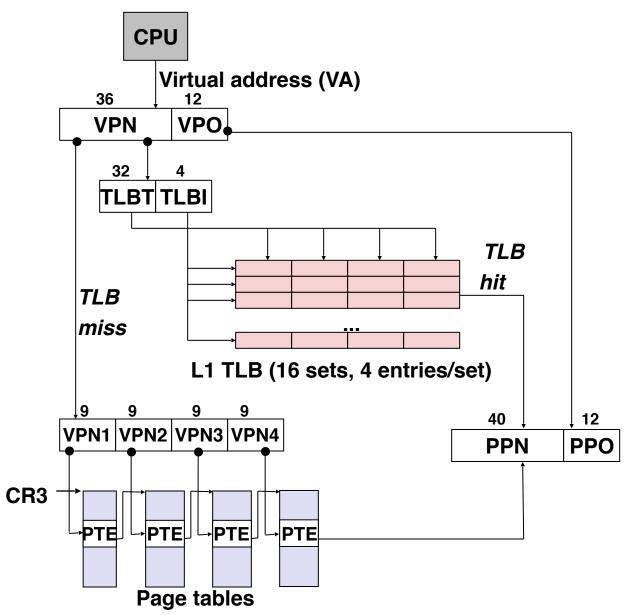


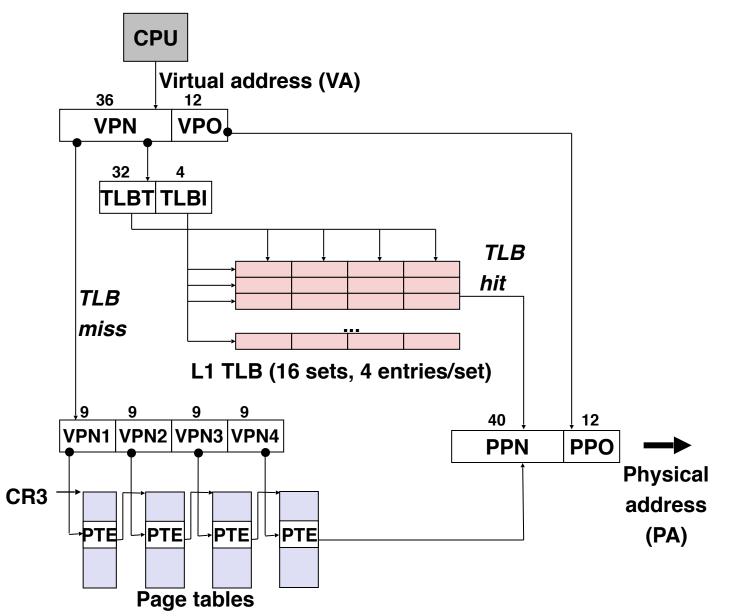


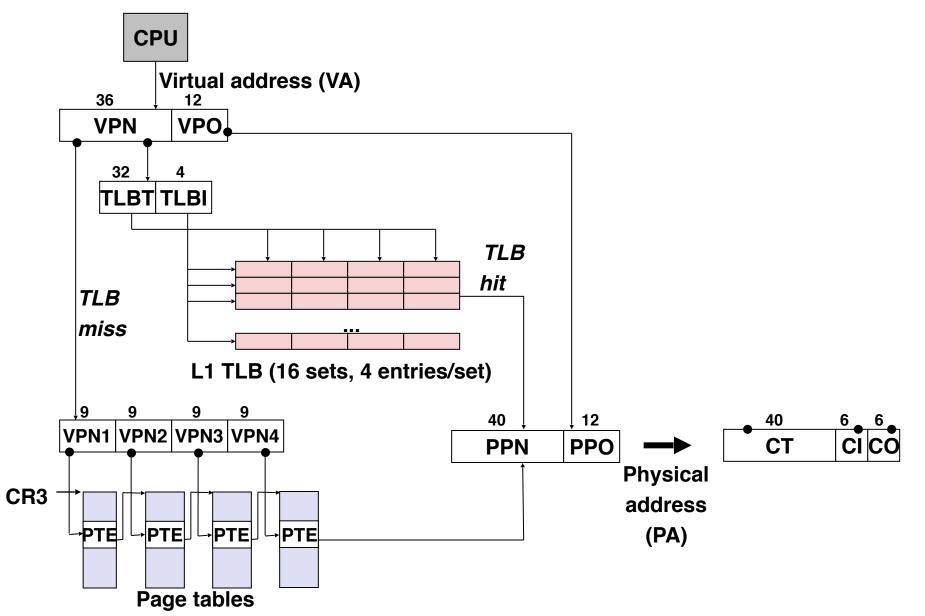


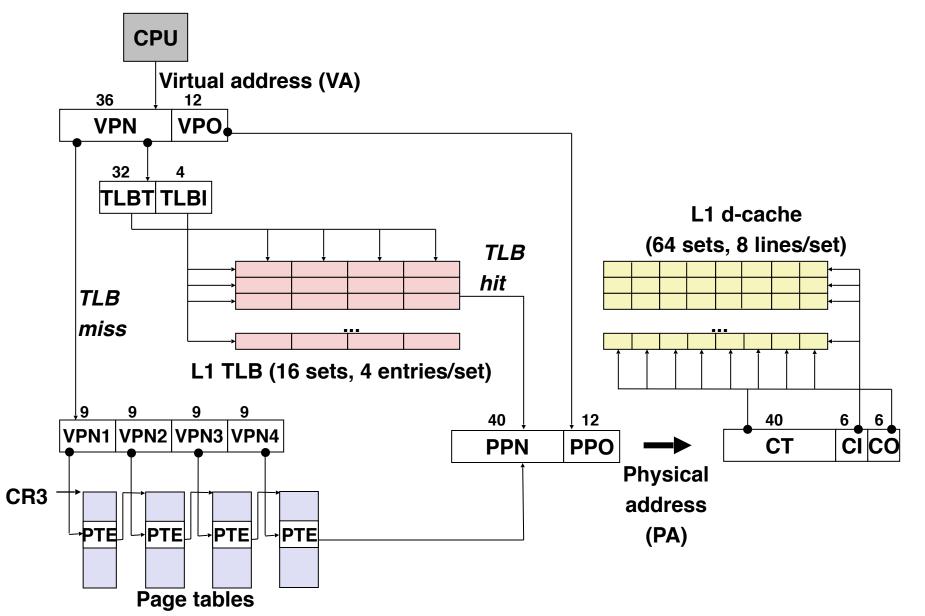


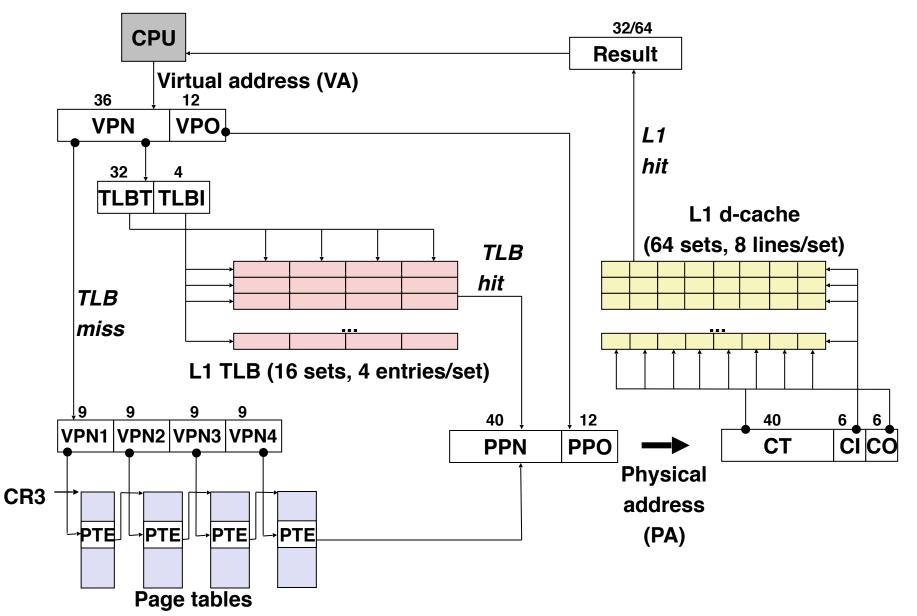


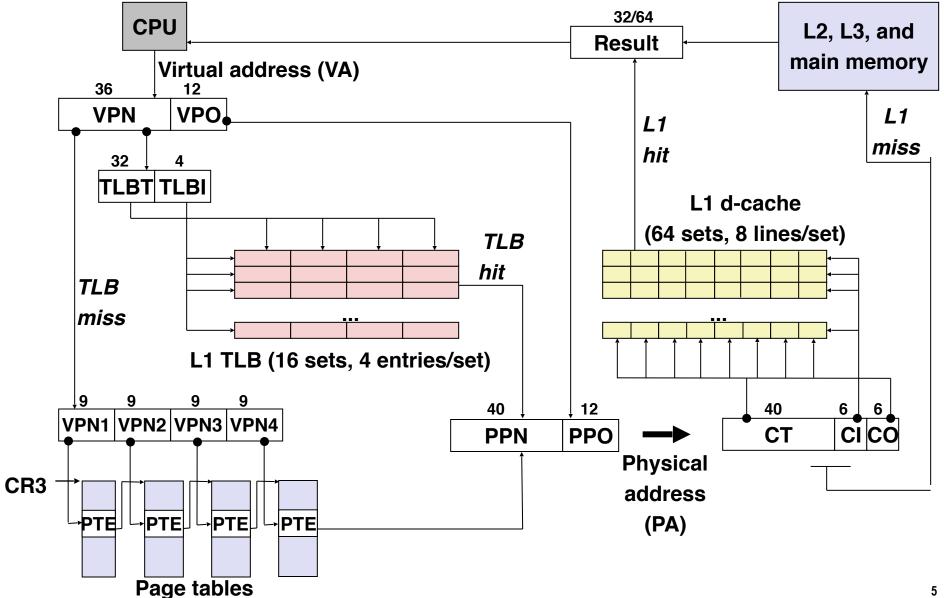




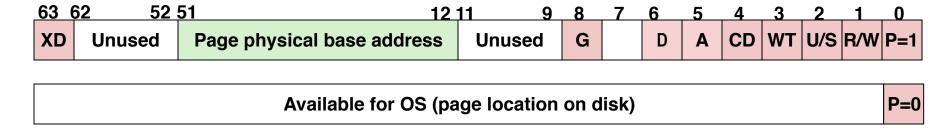








Core i7 Level 4 Page Table Entries



Each entry references a 4K child page. Significant fields:

P: Child page is present in memory (1) or not (0)

R/W: Read-only or read-write access permission for child page

U/S: User or supervisor mode access

WT: Write-through or write-back cache policy for this page

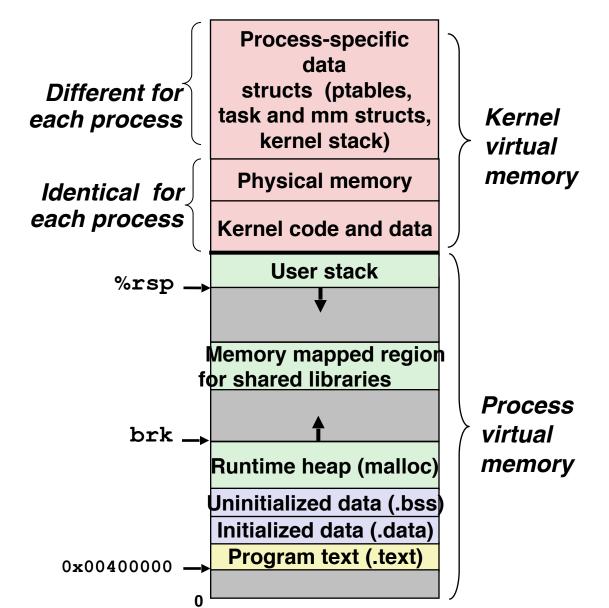
A: Reference bit (set by MMU on reads and writes, cleared by software)

D: Dirty bit (set by MMU on writes, cleared by software)

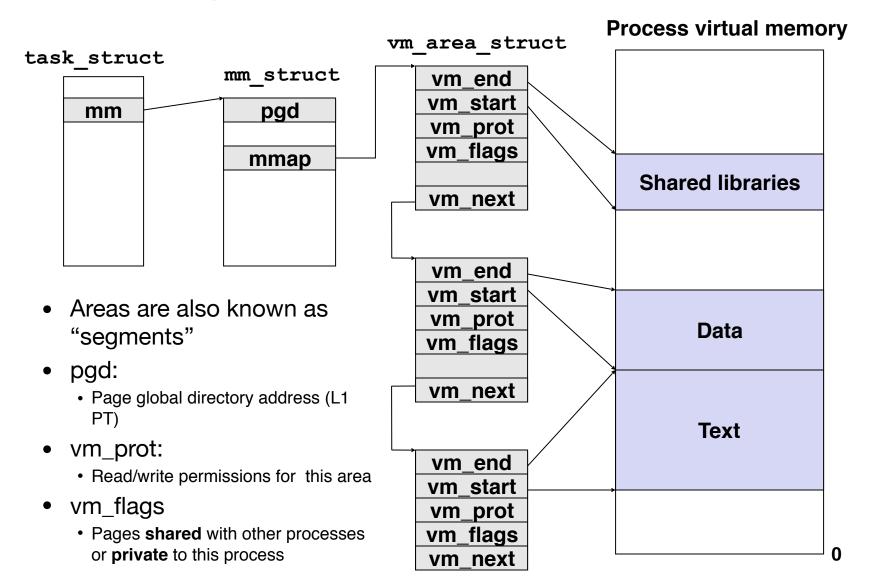
Page physical base address: 40 most significant bits of physical page address (forces pages to be 4KB aligned)

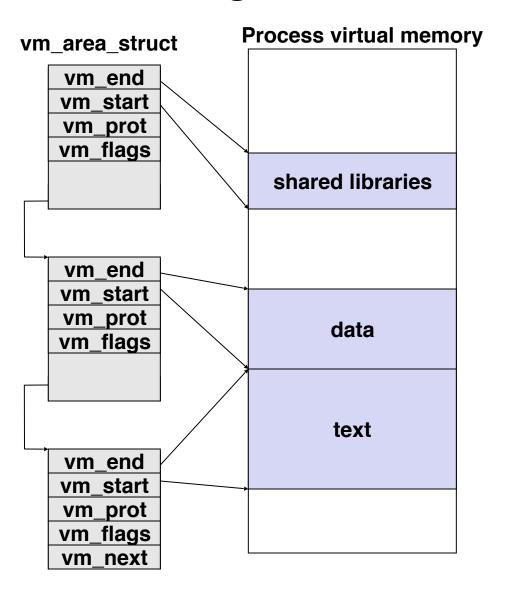
XD: Disable or enable instruction fetches from this page.

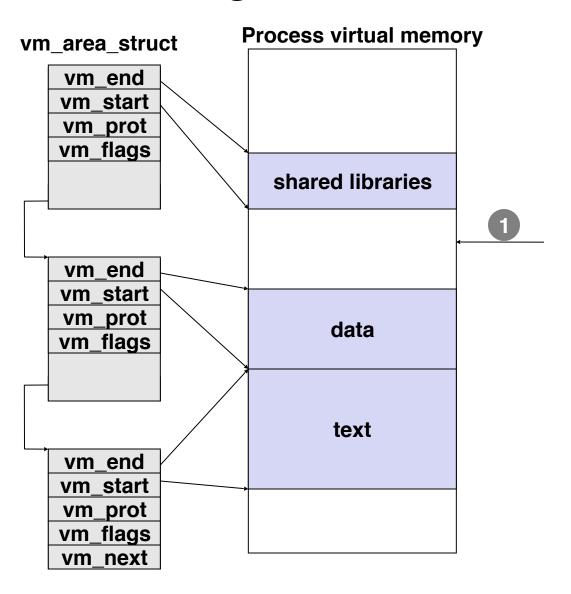
Virtual Address Space of a Linux Process

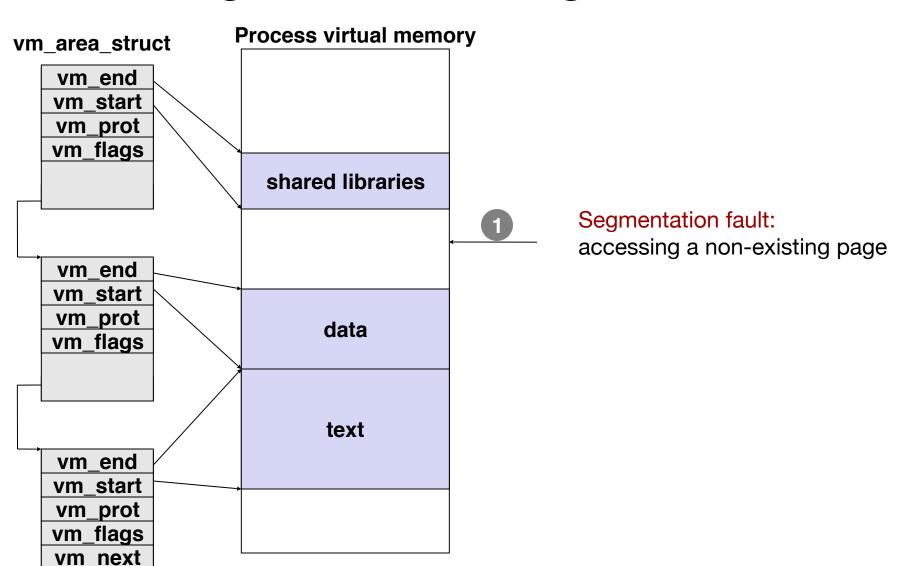


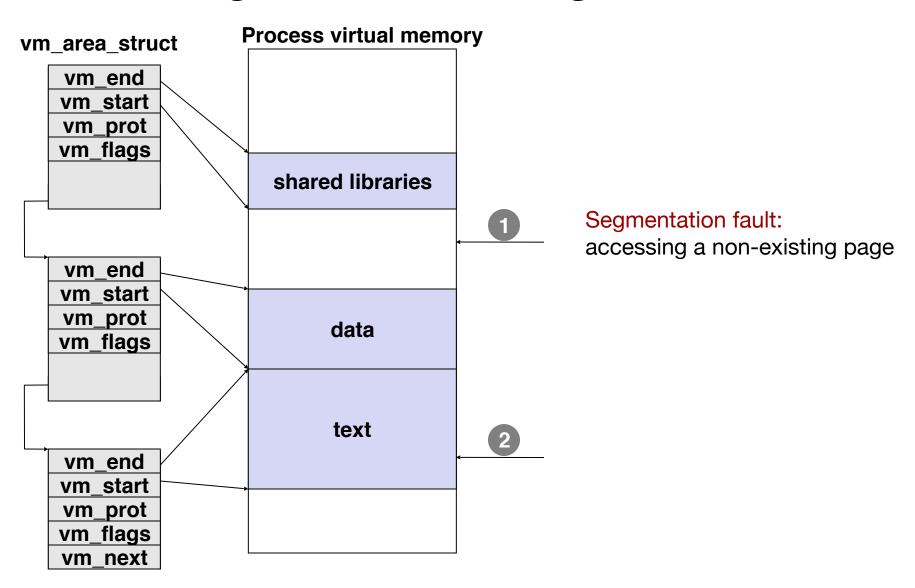
Linux Organizes VM as Collection of "Areas"

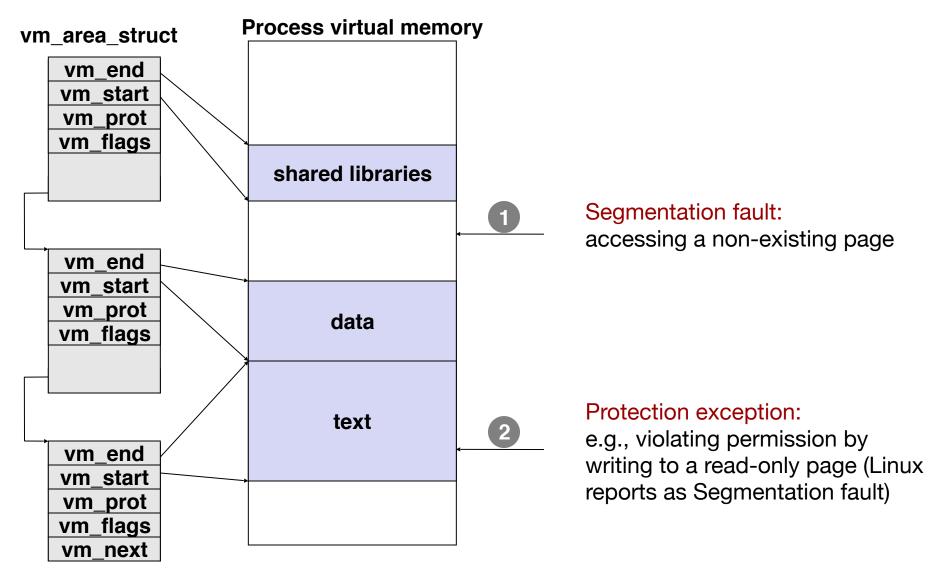


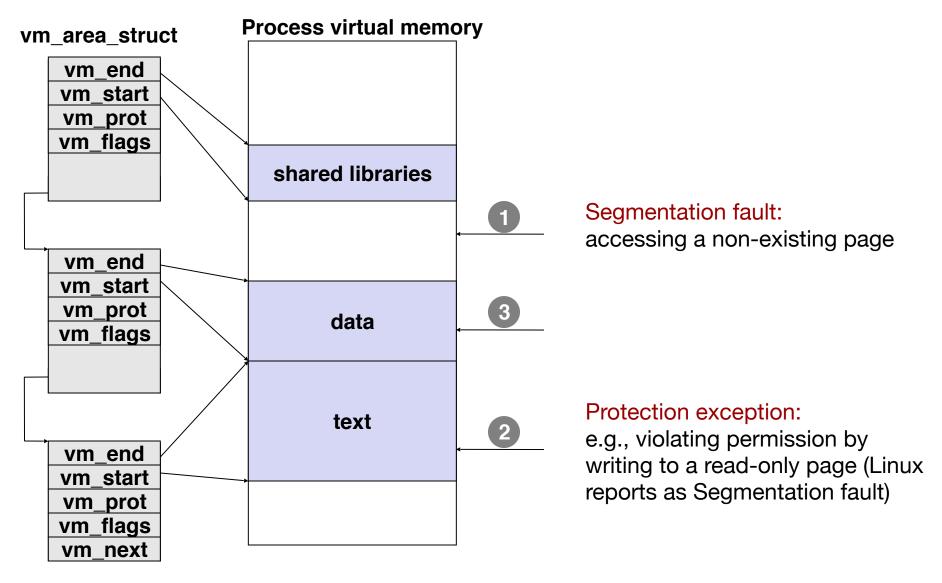


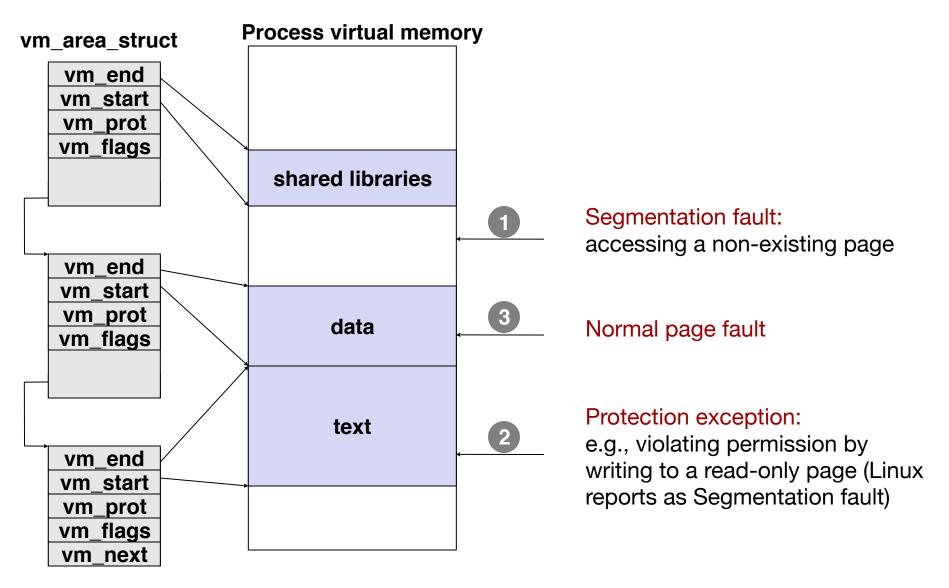












Today

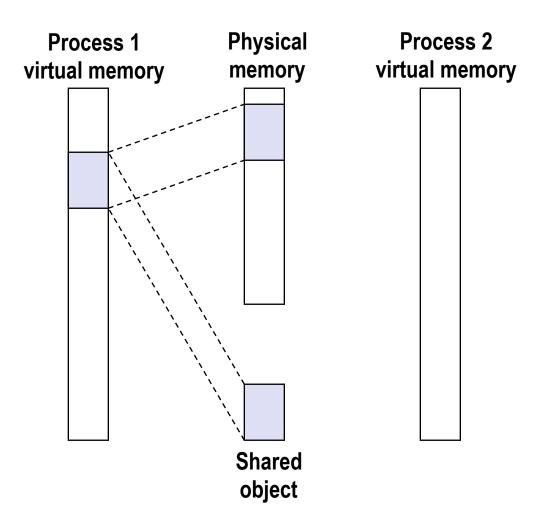
- Case study: Core i7/Linux memory system
- Memory mapping
- Dynamic memory allocation

Memory Mapping For Sharing

- Multiple processes often share data
 - Different processes that run the same code (e.g., shell)
 - Different processes linked to the same standard libraries
 - Different processes share the same file
- It is wasteful to create exact copies of the share object
- Memory mapping allow us to easily share objects
 - Different VM pages point to the same physical page/object

Sharing Revisited: Shared Objects

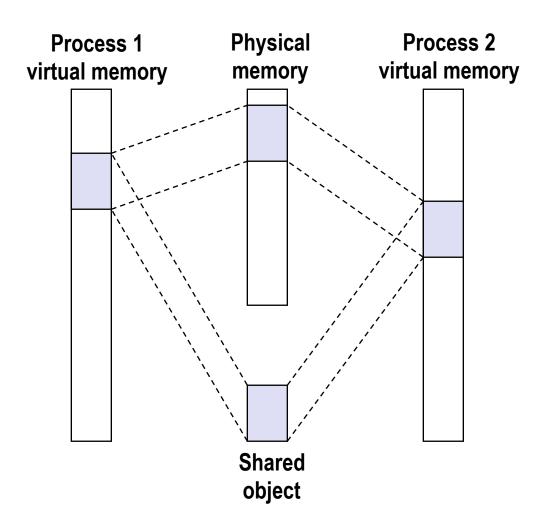
Process 1 maps the shared object.



 The kernel remembers that the object (backed by a unique file) is mapped by Proc. 1 to some physical pages.

Sharing Revisited: Shared Objects

Process 2 maps the shared object.



- The kernel remembers that the object (backed by a unique file) is mapped by Proc. 1 to some physical pages.
- Now when Proc. 2
 wants to access the
 same object, the kernel
 can simply point the
 PTEs of Proc. 2 to the
 already-mapped
 physical pages.

The Problem...

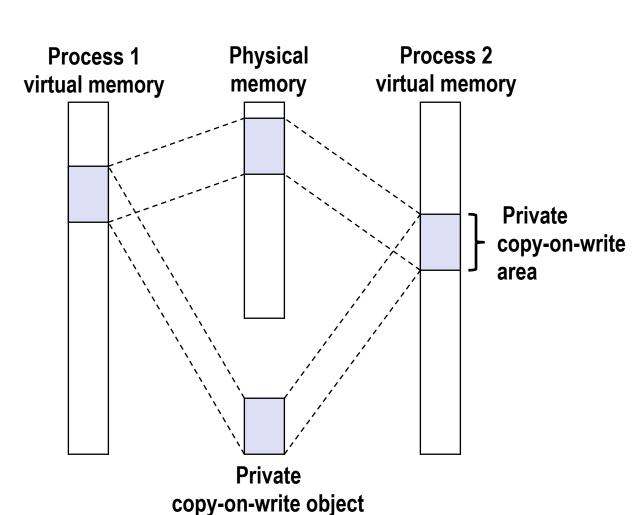
• What if Proc. 1 now wants to modify the shared object, but doesn't want the modification to be visible to Proc. 2

The Problem...

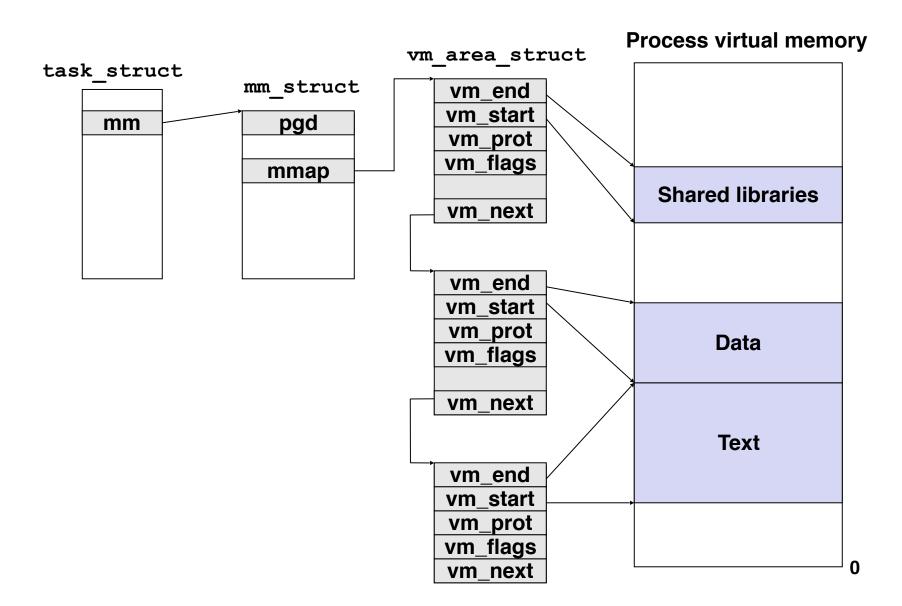
- What if Proc. 1 now wants to modify the shared object, but doesn't want the modification to be visible to Proc. 2
- Simplest solution: always create duplicate copies of shared objects at the cost of wasting space. Not ideal.

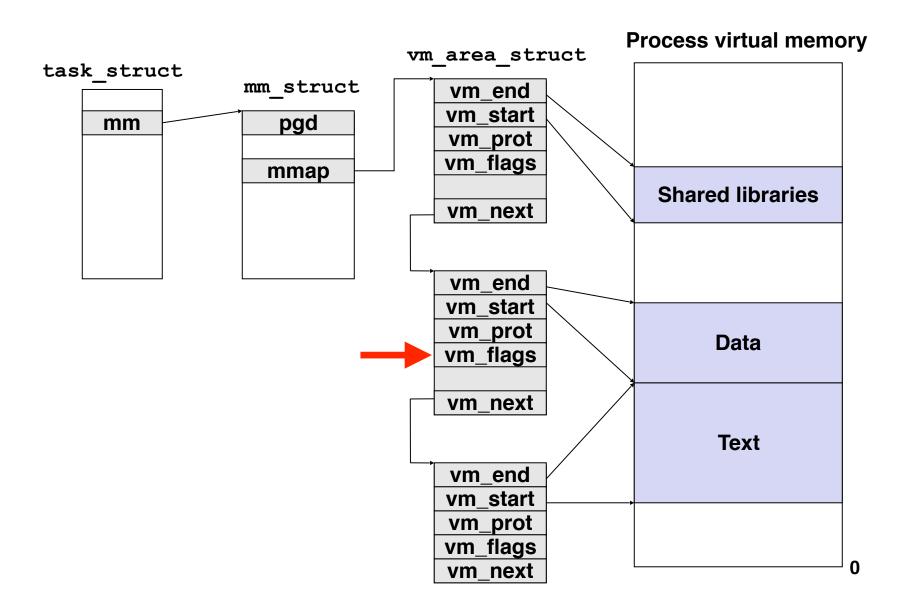
The Problem...

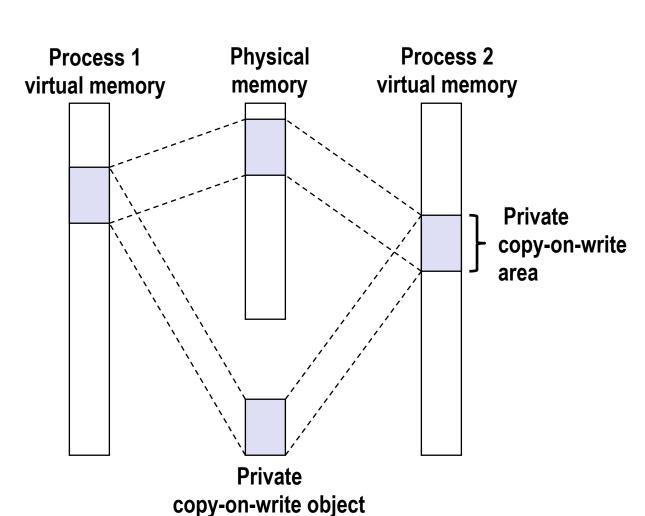
- What if Proc. 1 now wants to modify the shared object, but doesn't want the modification to be visible to Proc. 2
- Simplest solution: always create duplicate copies of shared objects at the cost of wasting space. Not ideal.
- Idea: Copy-on-write (COW)
 - First pretend that both processes will share the objects without modifying them. If modification happens, create separate copies.



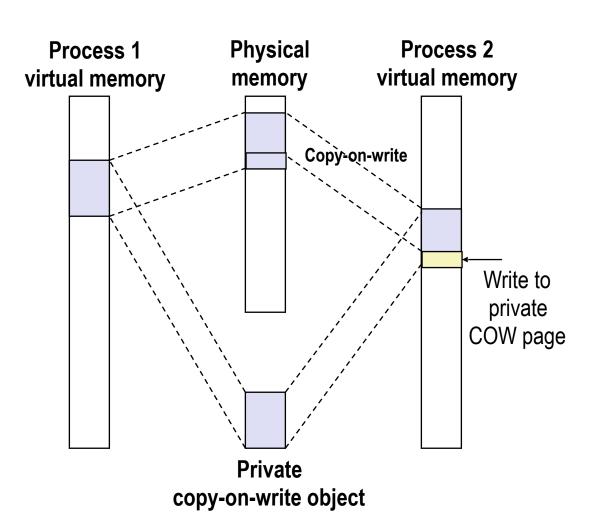
- Two processes mapping a private copy-on-write (COW) object.
- Area flagged as private copy-onwrite (COW)
- PTEs in private areas are flagged as read-only



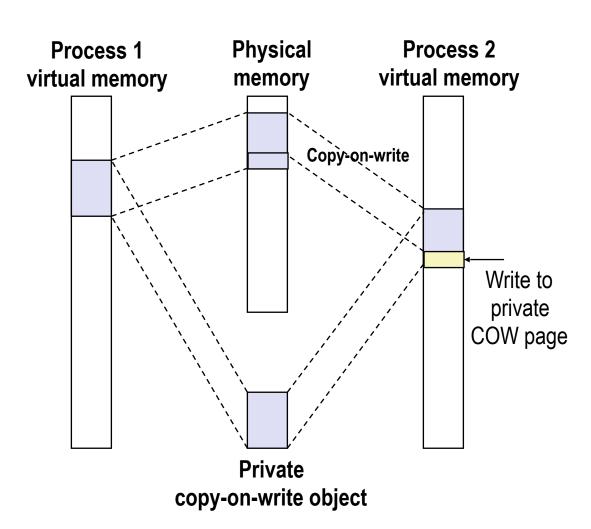




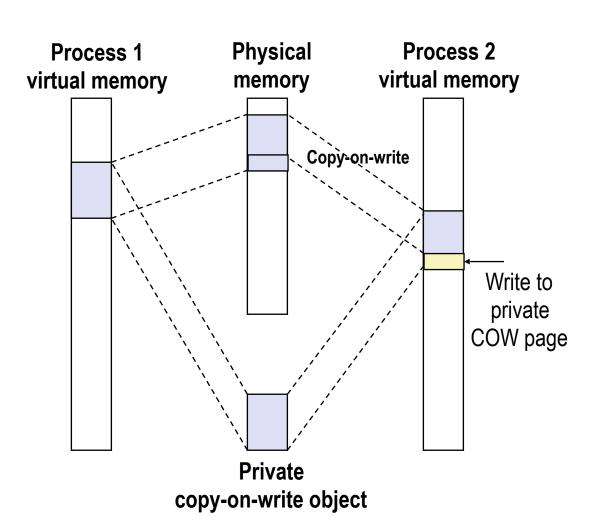
- Two processes mapping a private copy-on-write (COW) object.
- Area flagged as private copy-onwrite (COW)
- PTEs in private areas are flagged as read-only



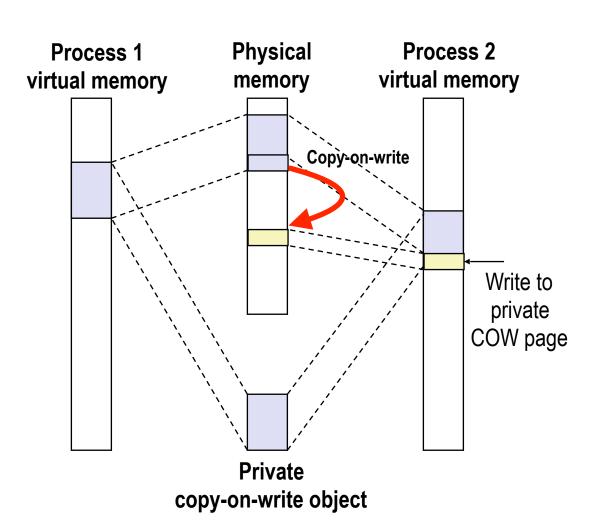
 Instruction writing to private page triggers page (protection) fault.



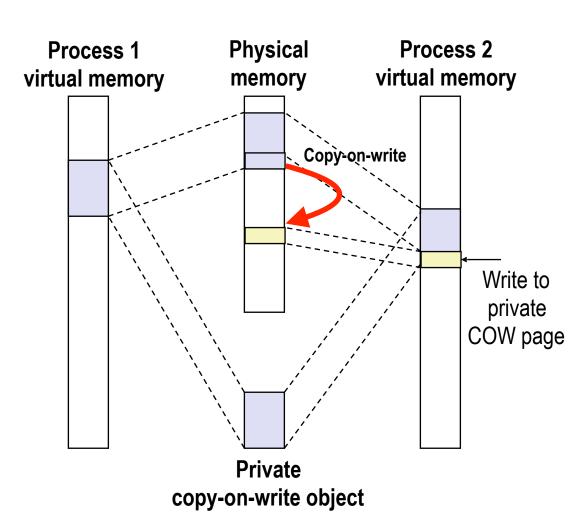
- Instruction writing to private page triggers page (protection) fault.
- Handler checks the area protection, and sees that it's a COW object



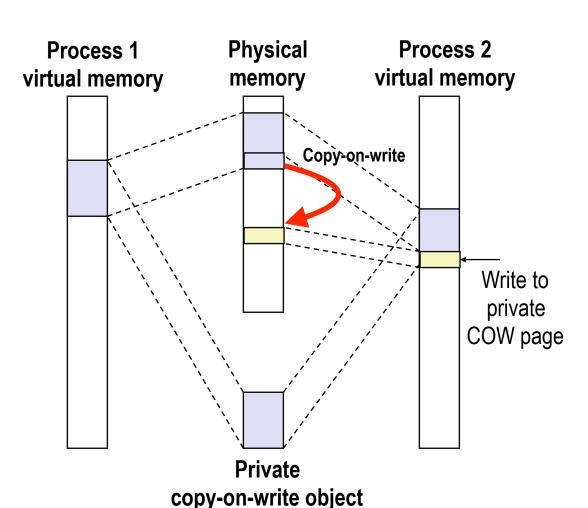
- Instruction writing to private page triggers page (protection) fault.
- Handler checks the area protection, and sees that it's a COW object
- Handler then creates new R/W page.



- Instruction writing to private page triggers page (protection) fault.
- Handler checks the area protection, and sees that it's a COW object
- Handler then creates new R/W page.



- Instruction writing to private page triggers page (protection) fault.
- Handler checks the area protection, and sees that it's a COW object
- Handler then creates new R/W page.
- Instruction restarts upon handler return.

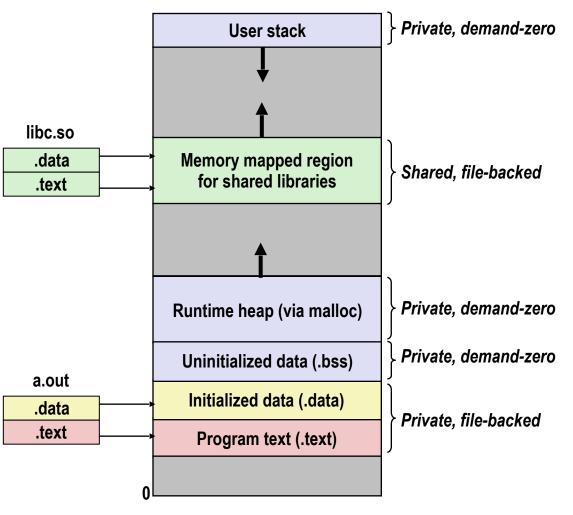


- Instruction writing to private page triggers page (protection) fault.
- Handler checks the area protection, and sees that it's a COW object
- Handler then creates new R/W page.
- Instruction restarts upon handler return.
- Copying deferred as long as possible!

The fork Function Revisited

- VM and memory mapping explain how fork provides private address space for each process.
- To create virtual address for new new process
 - Create exact copies of current mm_struct, vm_area_struct, and page tables.
 - Flag (in the PTE) of each page in both processes as read-only
 - Flag each area in both processes as private COW (in vm area struct)
- On return, each process has exact copy of virtual memory
- Subsequent writes create new pages using COW mechanism.

The execve Function Revisited



- Program a.out in the current process using:

 execve("a.out", NULL, NULL)
- Free vm_area_struct and page tables for old process
- Create vm_area_struct and page tables for new areas
 - Programs and initialized data backed by object files.
 - .bss and stack backed by anonymous files.
- Set PC to entry point in .text
 - Linux will fault in code and data pages as needed.

User-Level Memory Mapping

- Map len bytes starting at offset offset of the file specified by file description fd, preferably at address start
 - start: may be NULL for "pick an address"
 - prot: PROT_READ, PROT_WRITE, ...
 - flags: MAP_ANON, MAP_PRIVATE, MAP_SHARED, ...
- Return a pointer to start of mapped area (may not be start)

User-Level Memory Mapping

void *mmap(void *start, int len, int prot, int flags, int fd, int offset) len bytes start (or address len bytes chosen by kernel) offset (bytes) ()Disk file specified by Process virtual memory file descriptor fd

Example: Using mmap to Copy Files

- Copying a file to stdout without transferring data to user space
 - i.e., no file data is copied to user stack

```
#include "csapp.h"
void mmapcopy(int fd, int size)
    /* Ptr to memory mapped area */
    char *bufp;
    bufp = mmap(NULL, size,
                PROT READ,
                MAP PRIVATE,
                fd, 0);
    Write(1, bufp, size);
    return:
```

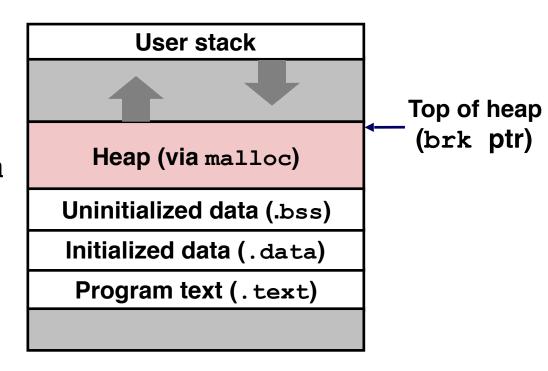
```
/* mmapcopy driver */
int main(int argc, char **argv)
    struct stat stat:
    int fd;
    /* Check for required cmd line arg */
    if (argc != 2) {
        printf("usage: %s <filename>\n",
               argv[0]);
        exit(0);
    /* Copy input file to stdout */
    fd = Open(arqv[1], O RDONLY, 0);
    Fstat(fd, &stat);
    mmapcopy(fd, stat.st size);
    exit(0);
```

Today

- Case study: Core i7/Linux memory system
- Memory mapping
- Dynamic memory allocation
 - Basic concepts
 - Implicit free lists

Dynamic Memory Allocation

- Programmers use dynamic memory allocators (such as malloc) to acquire VM at run time.
- Dynamic memory allocators manage an area of process virtual memory known as the *heap*.



The malloc/free Functions

```
#include <stdlib.h>
void *malloc(size_t size)
```

- Successful:
 - Returns a pointer to a memory block of at least size bytes aligned to an 8-byte (x86) or 16-byte (x86-64) boundary
 - If size == 0, returns NULL
- Unsuccessful: returns NULL (0) and sets errno

The malloc/free Functions

```
#include <stdlib.h>
void *malloc(size_t size)
```

- Successful:
 - Returns a pointer to a memory block of at least size bytes aligned to an 8-byte (x86) or 16-byte (x86-64) boundary
 - If size == 0, returns NULL
- Unsuccessful: returns NULL (0) and sets errno

```
void free(void *p)
```

- Returns the block pointed at by p to pool of available memory
- p must come from a previous call to malloc or realloc

The malloc/free Functions

```
#include <stdlib.h>
void *malloc(size_t size)
```

- Successful:
 - Returns a pointer to a memory block of at least size bytes aligned to an 8-byte (x86) or 16-byte (x86-64) boundary
 - If size == 0, returns NULL
- Unsuccessful: returns NULL (0) and sets errno

```
void free(void *p)
```

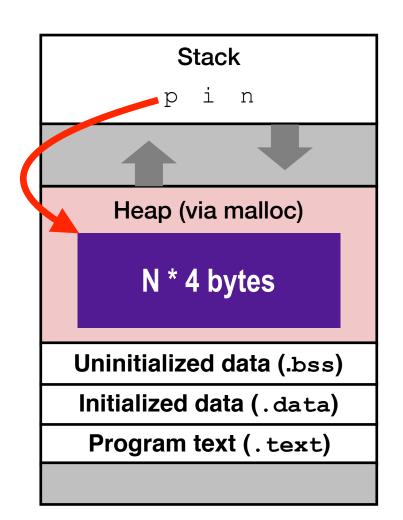
- Returns the block pointed at by p to pool of available memory
- p must come from a previous call to malloc or realloc

Other functions

- calloc: Version of malloc that initializes allocated block to zero.
- realloc: Changes the size of a previously allocated block.
- sbrk: Used internally by allocators to grow or shrink the heap

malloc Example

```
#include <stdio.h>
#include <stdlib.h>
void foo(int n) {
    int i, *p;
    /* Allocate a block of n ints */
    p = (int *) malloc(n * sizeof(int));
    if (p == NULL) {
        perror("malloc");
        exit(0);
    /* Initialize allocated block */
    for (i=0; i<n; i++)</pre>
         p[i] = i;
    /* Return allocated block to the heap */
    free(p);
```



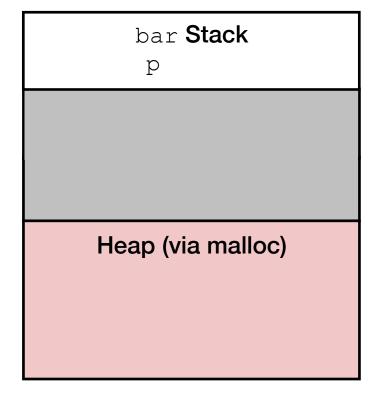
- Some data structures' size is only known at runtime. Statically allocating the space would be a waste.
- More importantly: access data across function calls. Variables on stack are destroyed when the function returns!!!

- Some data structures' size is only known at runtime. Statically allocating the space would be a waste.
- More importantly: access data across function calls. Variables on stack are destroyed when the function returns!!!

```
int* foo(int n) {
  int i, *p;
  p = (int *) malloc(n * sizeof(int));
  if (p == NULL) exit(0);
  for (i=0; i<n; i++)
    p[i] = i;
  return p;
void bar() {
  int *p = foo(5);
  printf("%d\n", p[0]);
```

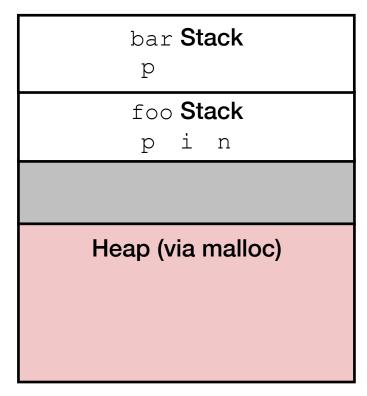
- Some data structures' size is only known at runtime. Statically allocating the space would be a waste.
- More importantly: access data across function calls. Variables on stack are destroyed when the function returns!!!

```
int* foo(int n) {
  int i, *p;
  p = (int *) malloc(n * sizeof(int));
  if (p == NULL) exit(0);
  for (i=0; i<n; i++)
    p[i] = i;
  return p;
void bar() {
  int *p = foo(5);
  printf("%d\n", p[0]);
```



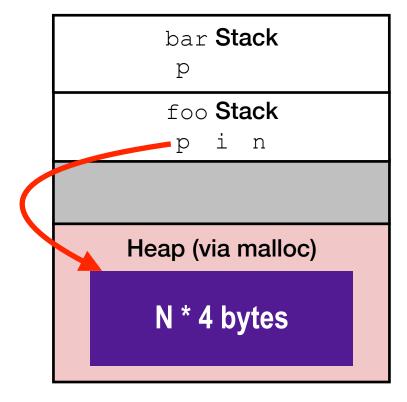
- Some data structures' size is only known at runtime. Statically allocating the space would be a waste.
- More importantly: access data across function calls. Variables on stack are destroyed when the function returns!!!

```
int* foo(int n) {
  int i, *p;
  p = (int *) malloc(n * sizeof(int));
  if (p == NULL) exit(0);
  for (i=0; i<n; i++)
    p[i] = i;
  return p;
void bar() {
  int *p = foo(5);
  printf("%d\n", p[0]);
```



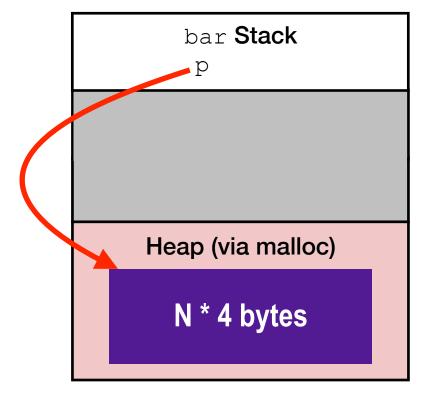
- Some data structures' size is only known at runtime. Statically allocating the space would be a waste.
- More importantly: access data across function calls. Variables on stack are destroyed when the function returns!!!

```
int* foo(int n) {
  int i, *p;
  p = (int *) malloc(n * sizeof(int));
  if (p == NULL) exit(0);
  for (i=0; i<n; i++)
    p[i] = i;
  return p;
void bar() {
  int *p = foo(5);
  printf("%d\n", p[0]);
```



- Some data structures' size is only known at runtime. Statically allocating the space would be a waste.
- More importantly: access data across function calls. Variables on stack are destroyed when the function returns!!!

```
int* foo(int n) {
  int i, *p;
  p = (int *) malloc(n * sizeof(int));
  if (p == NULL) exit(0);
  for (i=0; i<n; i++)
    p[i] = i;
  return p;
void bar() {
  int *p = foo(5);
  printf("%d\n", p[0]);
```



- Some data structures' size is only known at runtime. Statically allocating the space would be a waste.
- More importantly: access data across function calls. Variables on stack are destroyed when the function returns!!!

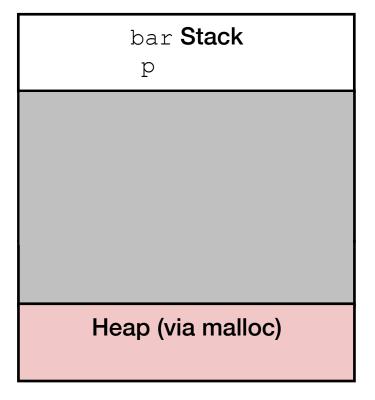
```
int* foo() {
   int i;
   int p[5];

for (i=0; i<5; i++)
   p[i] = i;

return p;
}

void bar() {
   int *p = foo();

   printf("%d\n", p[0]);
}</pre>
```



- Some data structures' size is only known at runtime. Statically allocating the space would be a waste.
- More importantly: access data across function calls. Variables on stack are destroyed when the function returns!!!

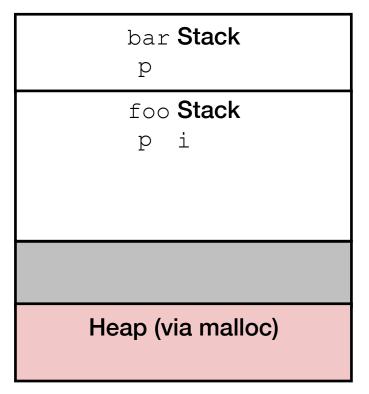
```
int* foo() {
   int i;
   int p[5];

  for (i=0; i<5; i++)
    p[i] = i;

  return p;
}

void bar() {
   int *p = foo();

   printf("%d\n", p[0]);
}</pre>
```



- Some data structures' size is only known at runtime. Statically allocating the space would be a waste.
- More importantly: access data across function calls. Variables on stack are destroyed when the function returns!!!

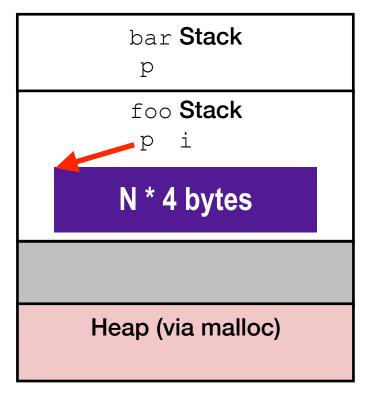
```
int* foo() {
   int i;
   int p[5];

for (i=0; i<5; i++)
   p[i] = i;

return p;
}

void bar() {
   int *p = foo();

   printf("%d\n", p[0]);
}</pre>
```



- Some data structures' size is only known at runtime. Statically allocating the space would be a waste.
- More importantly: access data across function calls. Variables on stack are destroyed when the function returns!!!

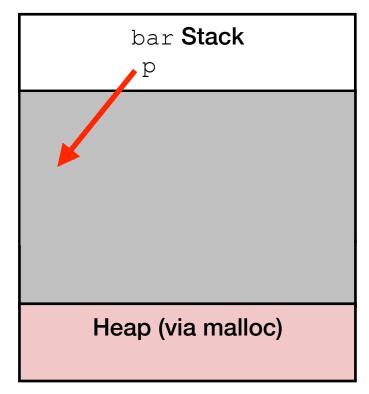
```
int* foo() {
   int i;
   int p[5];

  for (i=0; i<5; i++)
    p[i] = i;

  return p;
}

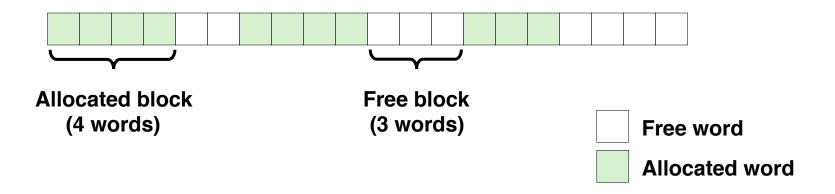
void bar() {
   int *p = foo();

   printf("%d\n", p[0]);
}</pre>
```



Dynamic Memory Allocation

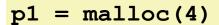
- Allocator maintains heap as collection of variable sized blocks, which are either allocated or free
- Blocks that are no longer used should be free-ed to save space




- Assumptions Made in This Lecture
 - Memory is word addressed
 - Words are int-sized

Dynamic Memory Allocation

- Types of allocators
 - Explicit allocator: application (i.e., programmer) allocates and frees space
 - E.g., malloc and free in C
 - Implicit allocator: application allocates, but does not free space
 - E.g. garbage collection in Java, JavaScript, Python, etc...
- Will discuss simple explicit memory allocation today



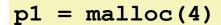


$$p2 = malloc(5)$$

$$p3 = malloc(6)$$

free (p2)

$$p4 = malloc(2)$$





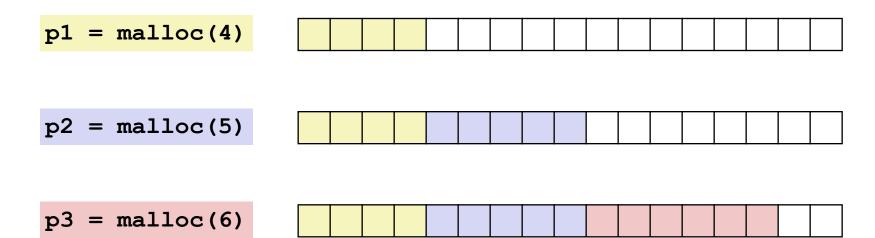
$$p2 = malloc(5)$$



$$p3 = malloc(6)$$

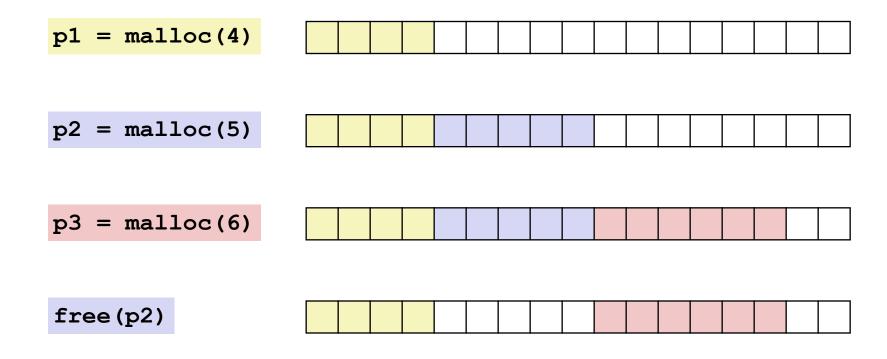
free (p2)

$$p4 = malloc(2)$$

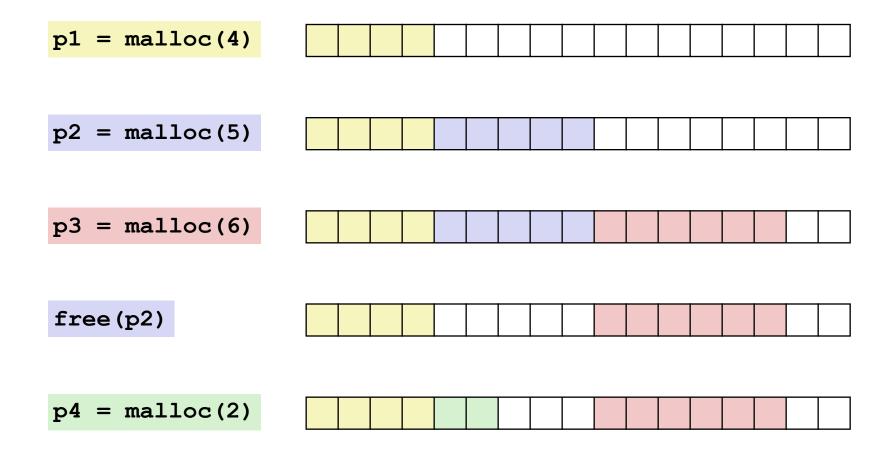


free (p2)

p4 = malloc(2)



$$p4 = malloc(2)$$

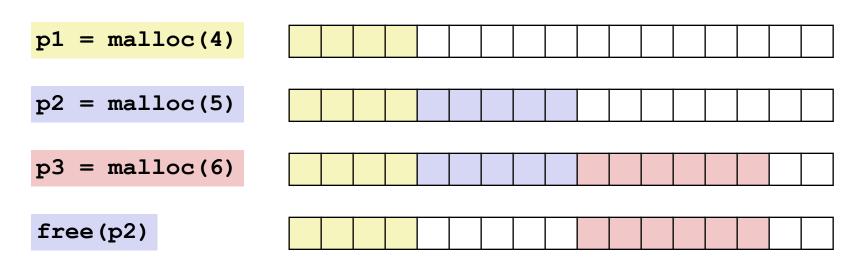


Constraints

- Applications
 - Can issue arbitrary sequence of malloc and free requests
 - free request must be to a malloc'd block
- Allocators
 - Can't control number or size of allocated blocks
 - Must respond immediately to malloc requests
 - *i.e.*, can't reorder or buffer requests
 - Must allocate blocks from free memory
 - *i.e.*, can place allocated blocks only in free memory
 - Must align blocks so they satisfy all alignment requirements
 - 8-byte (x86) or 16-byte (x86-64) alignment on Linux boxes
 - Can manipulate and modify only free memory
 - Can't move the allocated blocks once they are malloc'd
 - i.e., compaction is not allowed

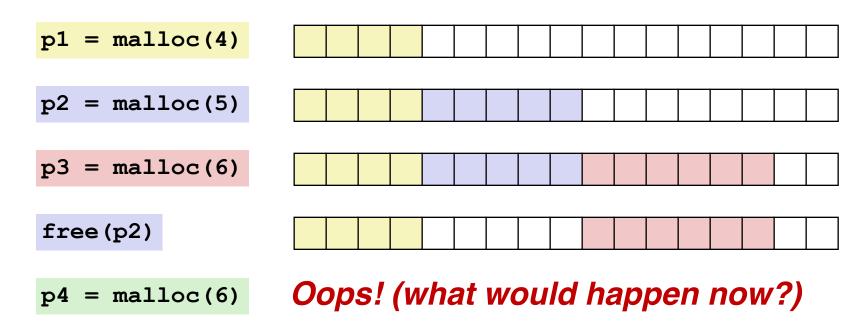
External Fragmentation

 Occurs when there is enough aggregate heap memory, but no single free block is large enough



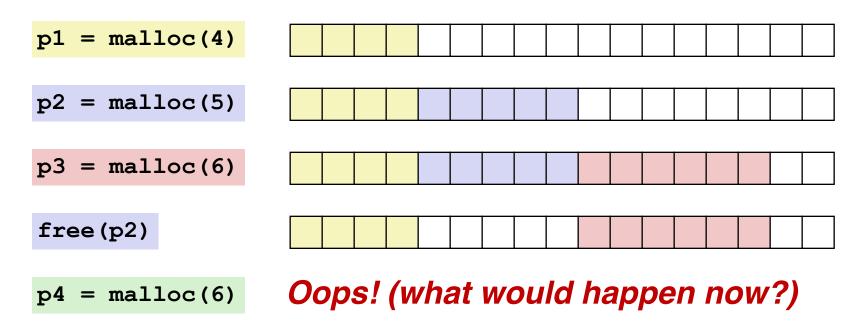
External Fragmentation

 Occurs when there is enough aggregate heap memory, but no single free block is large enough



External Fragmentation

 Occurs when there is enough aggregate heap memory, but no single free block is large enough



Depends on the pattern of future requests

Key Issues in Dynamic Memory Allocation

• Free:

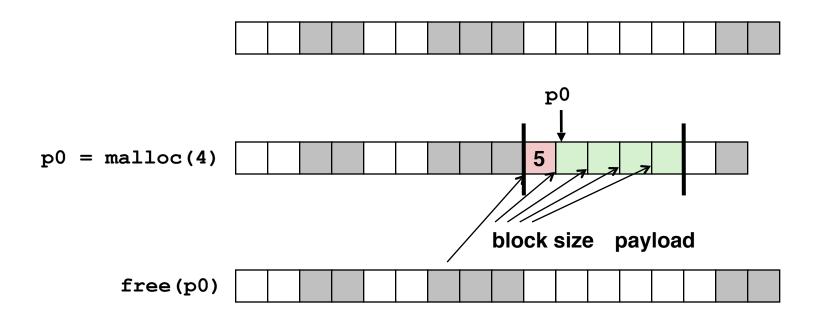
- How do we know how much memory to free given just a pointer?
- How do we keep track of the free blocks?
- How do we reinsert freed block?

Allocation:

- What do we do with the extra space when allocating a structure that is smaller than the free block it is placed in?
- How do we pick a block to use for allocation -- many might fit?

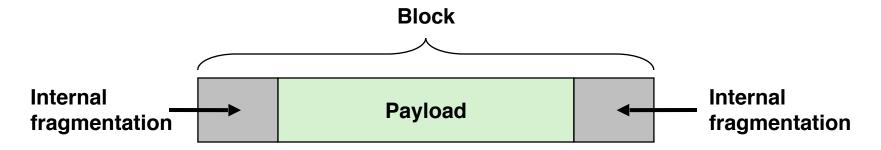
Knowing How Much to Free

- Standard method
 - Keep the length of a block in the word preceding the block.
 - This word is often called the *header field* or *header*
 - Requires an extra word for every allocated block



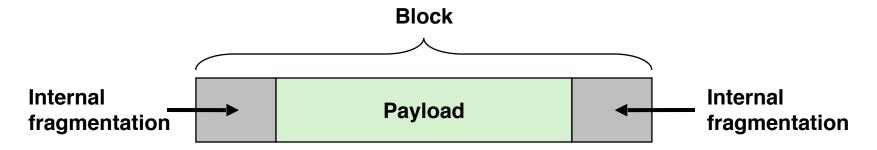
Internal Fragmentation

 For a given block, internal fragmentation occurs if payload is smaller than block size



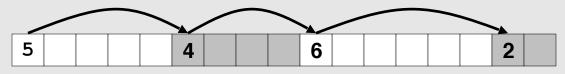
Internal Fragmentation

 For a given block, internal fragmentation occurs if payload is smaller than block size

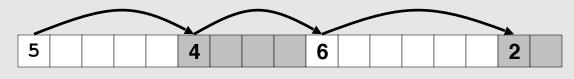


- Caused by
 - Overhead of maintaining heap data structures
 - Padding for alignment purposes
 - Explicit policy decisions (e.g., to return a big block to satisfy a small request)

Method 1: Implicit list using length—links all blocks



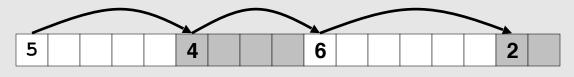
Method 1: Implicit list using length—links all blocks



• Method 2: Explicit list among the free blocks using pointers



Method 1: Implicit list using length—links all blocks

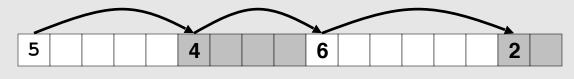


• Method 2: Explicit list among the free blocks using pointers

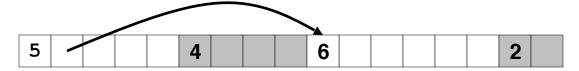


- Method 3: Segregated free list
 - Different free lists for different size classes

Method 1: Implicit list using length—links all blocks



Method 2: Explicit list among the free blocks using pointers



- Method 3: Segregated free list
 - Different free lists for different size classes
- Method 4: Blocks sorted by size
 - Can use a balanced tree (e.g. Red-Black tree) with pointers within each free block, and the length used as a key

Today

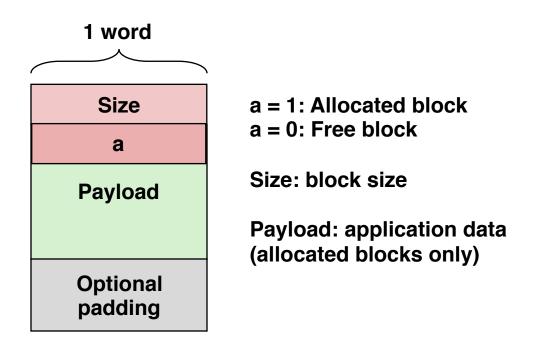
- Case study: Core i7/Linux memory system
- Memory mapping
- Dynamic memory allocation
 - Basic concepts
 - Implicit free lists

- For each block we need both size and allocation status
 - Could store this information in two words: wasteful!



- For each block we need both size and allocation status
 - Could store this information in two words: wasteful!

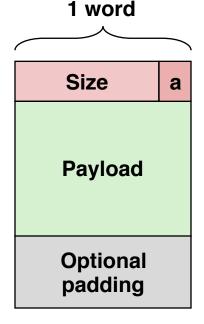




- For each block we need both size and allocation status
 - Could store this information in two words: wasteful!
- Standard trick
 - If blocks are aligned, some low-order address bits are always 0
 - Instead of storing an always-0 bit, use it as a allocated/free flag
 - When reading size word, must mask out this bit

- For each block we need both size and allocation status
 - Could store this information in two words: wasteful!
- Standard trick
 - If blocks are aligned, some low-order address bits are always 0
 - Instead of storing an always-0 bit, use it as a allocated/free flag
 - When reading size word, must mask out this bit

Format of allocated and free blocks



a = 1: Allocated block

a = 0: Free block

Size: block size

Payload: application data (allocated blocks only)